MEMORANDUM

TO: Idaho House and Senate Members

FROM: State Controller's Office

Administrator, Division of Human Resources

Budget & Policy Analysis Supervisor, Legislative Services

Administrator, Division of Financial Management

Each year we receive requests from various legislators to provide certain categorical and statistical information regarding the number of state employees. Each of the four agencies stated above maintain reports containing these numbers. However, since each office has different needs, the reports are not always alike in format and content. Also, categories of employee counts can vary.

The attached report provides a comprehensive list of the number of state employees as of January 9, 2023. Since the state employee work force is highly mobile, a report provided on any other date will naturally vary from the figures in this report. Through the advancement of technology, the financial, personnel, and payroll data warehouse Idaho Business Intelligence Solution (IBIS) can provide these same reports on an updated daily basis. Budget analysts from Legislative Services and Division of Financial Management as well as employees in the State Controller's Office and Division of Human Resources have access to these IBIS reports.

For definition purposes of this particular report a <u>State Employee</u> is a person, other than a patient, inmate, or student employed in a state institution, working at an agency of the State of Idaho, or a local health district. This definition includes part-time employees, however, it specifically excludes: independent contractors and employees of such independent contractors; teachers and other employees of local independent school districts; persons affiliated with state agencies or educational institutions who are paid entirely from local or non-appropriated funds and; individuals who, by law, are not required to be paid through the Office of State Controller.

Any questions you may have concerning employee numbers, or the data in this report, should be referred to Scott Smith, Deputy Controller, State Controller's Office, 334-3100.

TABLE OF CONTENTS Exhibit Information as of January 5, 2023

- **Exhibit A Instructions**
- Exhibit A Employee Counts by Agency
- Exhibit B 10 Year State Employee Count
- Exhibit C Elected Officials
- Exhibit D Agency Heads
- Exhibit E Salaries Greater Than or Equal to Governor's Salary
- Exhibit F 10 Year Employee Pay Range
- Exhibit G Summary of Statewide Payroll Costs FY13 FY22

Active Employee Counts

The four agencies responsible for compiling this information have established the following rules to be used in the calculation of active employee totals:

- 1. Elected officials are counted once, regardless of any Board, Commission or other memberships.
- 2. A state employee in multiple positions within ONE state agency will be counted once. Note: If any of the positions are classified, he/she is counted as Classified. Otherwise, he/she is counted as Non-classified.
- 3. The non-classified temporary/part-time column is the count of employees working less than full-time. It includes Legislative attaches, students, part-time faculty, temporaries, etc.
- 4. Full-time Board Members such as Tax Commissioners, Industrial Commissioners, and Public Utility Commissioners are counted as regular non-classified employees.
- 5. Full-time Faculty members are counted as regular non-classified employees.
- 6. The 'TOTAL ACTUAL' represents a total of employees per agency. Note: If an employee works at more than one state agency, he/she would be counted in each agency.
- 7. The 'TOTALS COUNTED ONCE' represents a total of employees per social security number. Note: This total should always be smaller than the above total by the number of employees that work for multiple state agencies.
- 8. The State Controller's Office processes payroll for all state of Idaho employees, however, BSU, ISU, and U of I pay their employees separately. Therefore, university employee counts depend upon how an employee is defined by each university.

Non-Classified

Classified

Totals

Agency Description	State Org Code	Elected	Board	Regular	Part- time	Total	Regular	Part- Time	Total	Active Emp Count
ADMINISTRATION, DEPARTMENT OF	200	0	0	7	3	10	104	0	104	114
ADMINISTRATIVE HEARINGS, OFFICE OF	460	0	0	2	0	2	1	0	1	3
AGING, COMMISSION ON	187	0	7	1	1	9	13	0	13	22
AGRICULTURE, DEPARTMENT OF	210	0	17	100	16	133	182	5	187	320
ARTS, IDAHO COMMISSION ON THE	196	0	0	9	0	9	0	0	0	9
ATTORNEY GENERAL, OFFICE OF THE	160	1	0	205	3	209	0	0	0	209
BLIND AND VISUALLY IMPAIRED, COMMISSION FOR THE	189	0	3	1	0	4	39	1	40	44
BOISE STATE UNIVERSITY	512	0	0	2,404	229	2,633	538	25	563	3,196
BRAND INSPECTOR, STATE	331	0	5	5	20	30	33	2	35	65
CAREER-TECHNICAL EDUCATION, DIVISION OF	503	0	0	35	151	186	10	0	10	196
CODE COMMISSION	133	0	3	0	0	3	0	0	0	3
COMMERCE, DEPARTMENT OF	220	0	11	4	2	17	30	0	30	47
CONSERVATION, OFFICE OF SPECIES	195	0	0	15	0	15	0	0	0	15
CONSERVATION, SOIL AND WATER COMMISSION	215	0	7	2	0	9	14	0	14	23
CONTROLLER, OFFICE OF THE STATE	140	1	0	182	7	190	0	0	0	190
CORRECTION, DEPARTMENT OF	230	0	7	22	30	59	1,779	3	1,782	1,841
CORRECTIONAL INDUSTRIES	231	0	0	31	1	32	0	0	0	32
DIVISION OF OCCUPATIONAL AND PROFESSIONAL LICENSES	427	0	253	7	4	264	244	1	245	509
DRUG POLICY, OFFICE OF	198	0	0	6	0	6	0	0	0	6
EDUCATION, STATE BOARD OF	501	0	7	48	1	56	9	1	10	66
EDUCATION, STATE DEPARTMENT OF	170	1	0	113	1	115	0	0	0	115
ENDOWMENT FUND INVESTMENT BOARD	322	0	8	2	0	10	2	0	2	12
ENERGY AND MINERAL RESOURCES, OFFICE OF	199	0	0	10	0	10	0	0	0	10
ENVIRONMENTAL QUALITY, DEPARTMENT OF	245	0	7	14	8	29	327	4	331	360
FINANCE, DEPARTMENT OF	250	0	0	2	1	3	65	0	65	68

Non-Classified

Classified

Totals

Agency Description	State Org Code	Elected	Board	Regular	Part- time	Total	Regular	Part- Time	Total	Active Emp Count
FINANCIAL MANAGEMENT, DIVISION OF	180	0	0	18	0	18	0	0	0	18
FISH AND GAME, DEPARTMENT OF	260	0	8	6	156	170	519	0	519	689
GOVERNOR, OFFICE OF THE	181	1	0	17	0	18	0	0	0	18
HEALTH AND WELFARE, DEPARTMENT OF	270	0	13	26	172	211	2,748	54	2,802	3,013
HISPANIC AFFAIRS, IDAHO COMMISSION ON	441	0	0	2	0	2	1	0	1	3
HISTORICAL SOCIETY, IDAHO STATE	522	0	6	3	28	37	48	0	48	85
HOUSE OF REPRESENTATIVES	101	70	0	3	23	96	0	0	0	96
HUMAN RESOURCES, DIVISION OF	194	0	5	1	0	6	19	0	19	25
IDAHO STATE UNIVERSITY	513	0	0	1,204	87	1,291	509	42	551	1,842
INDEPENDENT LIVING COUNCIL	905	0	0	1	0	1	3	0	3	4
INDUSTRIAL COMMISSION	300	0	0	58	0	58	60	0	60	118
INFORMATION TECHNOLOGY SERVICES, OFFICE OF	177	0	0	2	0	2	125	0	125	127
INSURANCE FUND, STATE	186	0	11	259	1	271	0	0	0	271
INSURANCE, DEPARTMENT OF	280	0	0	14	4	18	53	0	53	71
JUDICIAL BRANCH	110	153	5	218	82	458	0	0	0	458
JUVENILE CORRECTIONS, DEPARTMENT OF	285	0	0	9	0	9	365	0	365	374
LABOR, DEPARTMENT OF	240	0	8	14	1	23	497	4	501	524
LANDS, DEPARTMENT OF	320	0	10	12	65	87	256	47	303	390
LAVA HOT SPRINGS FOUNDATION	341	0	3	1	49	53	19	1	20	73
LEGISLATIVE SERVICES OFFICE	102	0	0	72	2	74	0	0	0	74
LEWIS-CLARK STATE COLLEGE	511	0	0	293	440	733	74	5	79	812
LIBRARIES, IDAHO COMMISSION FOR	521	0	5	2	0	7	32	0	32	39
LIEUTENANT GOVERNOR, OFFICE OF THE	120	1	0	1	0	2	0	0	0	2
LIQUOR DIVISION, IDAHO STATE	185	0	0	7	184	191	192	57	249	440
LOTTERY COMMISSION, IDAHO STATE	440	0	7	39	6	52	11	0	11	63
MILITARY DIVISION	190	0	0	389	29	418	0	0	0	418

Non-Classified

Classified

12,237

298 12,535

24,323

Totals

Agency Description	State Org Code	Elected	Board	Regular	Part- time	Total	Regular	Part- Time	Total	Active Emp Count
PARDONS AND PAROLE, COMMISSION OF	232	0	7	2	0	9	29	0	29	38
PARKS AND RECREATION, DEPARTMENT OF	340	0	8	6	63	77	142	10	152	229
PERFORMANCE EVALUATIONS, OFFICE OF	104	0	0	7	1	8	0	0	0	8
PERSI (PUBLIC EMPLOYEES RETIREMENT SYSTEM OF IDAHO	183	0	3	5	2	10	59	0	59	69
POLICE, IDAHO STATE	330	0	0	5	14	19	529	3	532	551
PUBLIC CHARTER SCHOOL COMMISSION	525	0	7	4	1	12	0	1	1	13
PUBLIC TELEVISION	520	0	0	5	31	36	55	5	60	96
PUBLIC UTILITIES COMMISSION	900	0	0	9	0	9	35	0	35	44
RACING, STATE COMMISSION	332	0	1	0	9	10	2	0	2	12
SECRETARY OF STATE, IDAHO OFFICE OF THE	130	1	0	31	0	32	0	0	0	32
SENATE, IDAHO	100	35	0	2	13	50	0	0	0	50
STATE APPELLATE PUBLIC DEFENDER'S OFFICE	443	0	0	24	0	24	0	0	0	24
STATE PUBLIC DEFENSE COMMISSION	437	0	0	2	1	3	4	0	4	7
STEM ACTION CENTER	179	0	0	6	0	6	0	0	0	6
TAX APPEALS, BOARD OF	351	0	3	1	0	4	3	0	3	7
TAX COMMISSION, IDAHO STATE	352	0	0	13	9	22	390	2	392	414
TRANSPORTATION, DEPARTMENT OF	290	0	18	21	48	87	1,570	4	1,574	1,661
TREASURER, STATE OFFICE OF THE	150	1	5	24	1	31	0	0	0	31
UNIVERSITY OF IDAHO	514	0	0	2,454	397	2,851	0	0	0	2,851
VETERANS SERVICES	444	0	6	7	15	28	308	12	320	348
VOCATIONAL REHABILITATION, IDAHO DIVISION OF	523	0	0	92	5	97	39	8	47	144
WATER RESOURCES, DEPARTMENT OF	360	0	9	3	1	13	142	1	143	156
WORKFORCE DEVELOPMENT COUNCIL	178	0	0	1	0	1	9	0	9	10

265

483

8,622

2,418 11,788

TOTAL EMPLOYEES

TOTAL MULTI-AGENCY EMPLOYEES

TOTAL EMPLOYEES COUNTED ONCE

0	6	18	23	47
265	477	8,604	2,395	11,741

	61	4	57
2	12,474	294	12,180

108	
24,215	

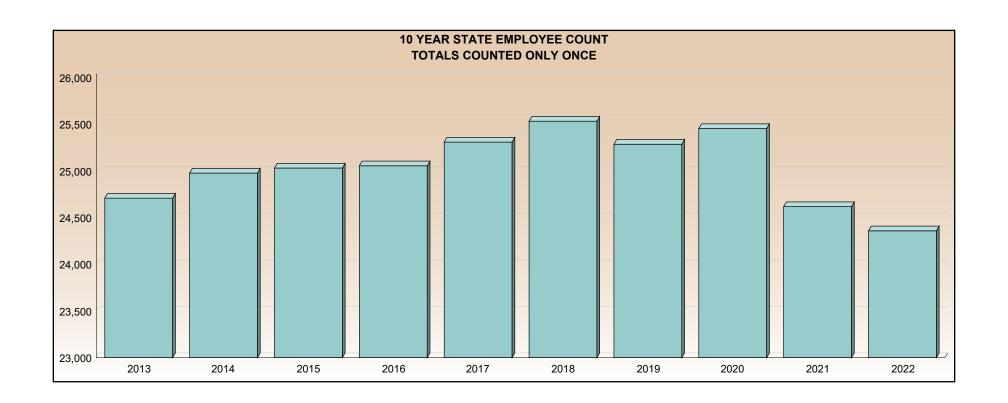
Agency Description	Agency Code	2013	2014	2015	2016	2017	2018	2019	2020	2021	2022
ACCOUNTANCY, STATE BOARD OF	422	11	11	11	10	11	11	11	10	11	0
ADMINISTRATION, DEPARTMENT OF	200	142	144	142	135	132	138	115	118	111	115
ADMINISTRATIVE HEARINGS, OFFICE OF	460	0	0	0	0	0	0	0	0	0	0
AGING, COMMISSION ON	187	21	21	22	22	21	21	20	21	22	18
AGRICULTURE, DEPARTMENT OF	210	311	316	313	333	316	325	341	343	339	337
ARTS, IDAHO COMMISSION ON THE	196	10	9	9	10	10	9	9	9	8	7
ATTORNEY GENERAL, OFFICE OF THE	160	183	189	192	199	201	205	211	211	211	211
BLIND AND VISUALLY IMPAIRED, COMMISSION FOR THE	189	47	45	44	43	44	44	42	42	45	44
BOISE STATE UNIVERSITY	512	2,296	2,429	2,407	2,469	2,495	2,598	2,672	2,824	2,751	2,855
BRAND INSPECTOR, STATE	331	58	58	59	60	60	63	64	62	65	62
BUILDING SAFETY, DIVISION OF	450	156	158	162	171	190	200	205	200	205	0
CAREER-TECHNICAL EDUCATION, DIVISION OF	503	34	30	32	35	41	37	38	40	44	94
CODE COMMISSION	133	3	3	3	3	3	4	4	4	4	3
COMMERCE, DEPARTMENT OF	220	52	51	54	54	51	55	57	54	50	50
COMMISSION ON HUMAN RIGHTS (MERGED W/A24	188	0	0	0	0	0	0	0	0	0	0
CONSERVATION, OFFICE OF SPECIES	195	13	14	13	13	13	12	11	13	12	14
CONSERVATION, SOIL AND WATER COMMISSION	215	22	23	20	22	22	26	27	24	20	19
CONTROLLER, OFFICE OF THE STATE	140	87	88	89	90	94	88	89	150	168	209
CORRECTION, DEPARTMENT OF	230	1,579	1,574	1,880	1,965	1,971	1,921	1,911	1,964	1,942	1,767
CORRECTIONAL INDUSTRIES	231	35	31	36	35	32	29	35	40	33	34
DENTISTRY, BOARD OF	423	13	13	14	15	12	13	13	12	11	0
DIVISION OF OCCUPATIONAL AND PROFESSIONAL LICENSES	427	157	155	154	162	163	187	155	161	163	497
DRUG POLICY, OFFICE OF	198	3	5	6	7	6	6	5	6	6	6

Agency Description	Agency Code	2013	2014	2015	2016	2017	2018	2019	2020	2021	2022
EASTERN IDAHO TECHNICAL COLLEGE	504	461	508	525	537	497	489	0	0	0	0
EDUCATION, STATE BOARD OF	501	35	33	39	40	41	42	45	44	64	62
EDUCATION, STATE DEPARTMENT OF	170	131	136	130	133	134	134	135	130	114	119
ENDOWMENT FUND INVESTMENT BOARD	322	12	10	10	9	9	12	10	13	12	14
ENERGY AND MINERAL RESOURCES, OFFICE OF	199	10	8	8	8	8	8	6	8	8	8
ENGINEERS AND LAND SURVEYORS, PROFESSIONAL BOARD OF	424	11	11	12	14	14	14	15	15	16	0
ENVIRONMENTAL QUALITY, DEPARTMENT OF	245	363	354	353	357	365	371	380	371	362	347
FINANCE, DEPARTMENT OF	250	62	63	61	65	66	67	64	58	66	64
FINANCIAL MANAGEMENT, DIVISION OF	180	12	14	15	15	14	15	15	18	18	18
FISH AND GAME, DEPARTMENT OF	260	749	771	769	755	755	738	746	752	721	709
GOVERNOR, OFFICE OF THE	181	20	22	22	22	22	21	21	25	23	21
HEALTH AND WELFARE, DEPARTMENT OF	270	2,876	2,896	2,878	2,909	2,917	2,955	2,941	2,978	2,980	2,983
HEALTH DISTRICT 1 (PANHANDLE)	951	139	135	128	132	138	131	137	132	168	146
HEALTH DISTRICT 2 (NORTH CENTRAL)	952	59	59	60	63	62	55	57	52	61	61
HEALTH DISTRICT 3 (SOUTHWEST)	953	104	100	104	113	115	109	110	102	115	122
HEALTH DISTRICT 4 (CENTRAL)	954	174	164	159	159	144	142	136	130	170	145
HEALTH DISTRICT 5 (SOUTH CENTRAL)	955	101	94	88	95	91	88	88	90	116	104
HEALTH DISTRICT 6 (SOUTHEASTERN)	956	106	103	93	98	92	94	91	91	110	108
HEALTH DISTRICT 7 (EASTERN)	957	125	122	124	125	124	120	119	113	140	135
HISPANIC AFFAIRS, IDAHO COMMISSION ON	441	3	3	3	3	3	3	3	3	3	3
HISTORICAL SOCIETY, IDAHO STATE	522	68	67	65	63	71	72	75	81	82	80
HOUSE OF REPRESENTATIVES	101	92	92	79	77	80	78	81	99	80	77
HUMAN RESOURCES, DIVISION OF	194	14	14	15	14	14	19	17	20	21	22
ID BUR DEAF & BLIND (NON-STATE) 33-3403	502	0	0	0	0	0	0	0	0	0	0

Does not include Casual Labor Employees											
Agency Description	Agency Code	2013	2014	2015	2016	2017	2018	2019	2020	2021	2022
IDAHO STATE UNIVERSITY	513	1,800	1,852	1,922	1,991	1,992	1,781	1,811	1,832	1,767	1,826
INDEPENDENT LIVING COUNCIL	905	4	4	3	3	4	4	4	4	4	4
INDUSTRIAL COMMISSION	300	133	135	135	129	130	134	135	128	121	122
INFORMATION TECHNOLOGY SERVICES, OFFICE OF	177	0	0	0	0	0	29	30	65	127	129
INSURANCE FUND, STATE	186	216	219	215	228	235	253	261	262	243	267
INSURANCE, DEPARTMENT OF	280	74	67	71	75	70	72	74	69	61	70
JUDICIAL BRANCH	110	338	536	380	388	401	417	408	431	443	443
JUVENILE CORRECTIONS, DEPARTMENT OF	285	387	394	409	400	404	411	404	402	398	374
LABOR, DEPARTMENT OF	240	727	669	643	585	562	530	485	488	569	528
LANDS, DEPARTMENT OF	320	320	315	363	347	328	346	354	360	357	372
LAVA HOT SPRINGS FOUNDATION	341	48	56	60	56	60	70	75	83	75	90
LEGISLATIVE SERVICES OFFICE	102	75	73	66	68	69	70	72	69	68	79
LEWIS-CLARK STATE COLLEGE	511	1,136	1,036	968	1,023	1,078	1,157	1,143	1,117	786	787
LIBRARIES, IDAHO COMMISSION FOR	521	41	42	41	41	41	42	43	40	40	43
LIEUTENANT GOVERNOR, OFFICE OF THE	120	4	5	4	4	4	4	3	2	3	3
LIQUOR DIVISION, IDAHO STATE	185	379	364	372	391	377	376	388	409	449	439
LOTTERY COMMISSION, IDAHO STATE	440	54	55	52	51	53	52	54	52	52	55
MEDICINE, BOARD OF	425	45	47	41	43	51	58	49	47	45	0
MILITARY DIVISION	190	267	301	312	315	337	350	379	405	605	416
NURSING, BOARD OF	426	17	19	19	20	21	21	18	20	19	0
OUTFITTERS AND GUIDES LICENSING BOARD	434	17	16	16	17	15	16	15	15	13	0
PARDONS AND PAROLE, COMMISSION OF	232	37	35	37	37	37	41	43	37	42	39
PARKS AND RECREATION, DEPARTMENT OF	340	225	210	217	213	212	208	210	218	202	232
PERFORMANCE EVALUATIONS, OFFICE OF	104	0	0	9	9	9	9	8	8	8	8
PERSI (PUBLIC EMPLOYEES RETIREMENT	183	65	64	62	61	64	71	68	67	67	66

Agency Description	Agency Code	2013	2014	2015	2016	2017	2018	2019	2020	2021	2022
SYSTEM OF IDAHO											
PHARMACY, BOARD OF	421	16	17	19	19	20	20	19	20	20	0
POLICE, IDAHO STATE	330	513	521	551	511	516	541	551	544	560	555
PUBLIC CHARTER SCHOOL COMMISSION	525	0	0	0	0	0	0	0	0	0	11
PUBLIC TELEVISION	520	107	97	103	105	105	103	101	97	100	95
PUBLIC UTILITIES COMMISSION	900	48	47	47	52	51	47	49	41	41	36
RACING, STATE COMMISSION	332	15	16	12	17	5	6	8	10	8	15
REAL ESTATE COMMISSION, IDAHO	429	16	17	16	16	16	18	18	21	18	0
SECRETARY OF STATE, IDAHO OFFICE OF THE	130	25	25	26	25	27	26	29	28	28	29
SENATE, IDAHO	100	41	39	39	40	42	40	40	62	40	40
STATE APPELLATE PUBLIC DEFENDER'S OFFICE	443	22	23	23	24	23	24	25	25	25	24
STATE PUBLIC DEFENSE COMMISSION	437	0	0	2	1	4	6	6	6	7	6
STEM ACTION CENTER	179	0	0	0	2	3	4	5	6	6	5
TAX APPEALS, BOARD OF	351	8	7	8	8	8	8	8	7	7	7
TAX COMMISSION, IDAHO STATE	352	463	461	453	459	466	469	470	447	426	414
TRANSPORTATION, DEPARTMENT OF	290	1,776	1,733	1,653	1,568	1,551	1,606	1,613	1,623	1,688	1,672
TREASURER, STATE OFFICE OF THE	150	29	28	29	30	33	32	30	32	30	31
UNIVERSITY OF IDAHO	514	3,711	3,706	3,663	3,452	3,626	3,730	3,837	3,664	2,829	2,864
VETERANS SERVICES	444	347	375	363	357	361	345	333	343	348	322
VETERINARY MEDICINE, BOARD OF	435	16	15	13	16	12	14	10	14	12	0
VOCATIONAL REHABILITATION, IDAHO DIVISION OF	523	141	148	145	149	148	151	151	150	150	141
WATER RESOURCES, DEPARTMENT OF	360	156	151	148	151	163	168	164	163	151	153
WORKFORCE DEVELOPMENT COUNCIL	178	0	0	0	0	0	5	5	5	5	6

	2013	2014	2015	2016	2017	2018	2019	2020	2021	2022
TOTAL EMPLOYEES IN ALL AGENCIES	24,819	25,086	25,132	25,156	25,398	25,620	25,333	25,571	24,734	24,508
TOTAL EMPLOYEES COUNTED ONCE	24,710	24,979	25,033	25,057	25,311	25,535	25,288	25,456	24,619	24,360



Report shows Appt. Type Combinations equal to NEE, NEJ, NEL, NGE, NGJ, NGL

Agency Code	Agency	Employee Name	Title	Annual Salary
181	GOVERNOR, OFFICE OF THE	LITTLE, BRAD J.	GOVERNOR	151,400.00
120	LIEUTENANT GOVERNOR, OFFICE OF THE	BEDKE, SCOTT C.	LIEUTENANT GOVERNOR	52,990.00
130	SECRETARY OF STATE, IDAHO OFFICE OF THE	MCGRANE, PHILIP.	SECRETARY OF STATE	128,690.00
140	CONTROLLER, OFFICE OF THE STATE	WOOLF, BRANDON D.	STATE CONTROLLER	128,690.00
160	ATTORNEY GENERAL, OFFICE OF THE	LABRADOR, RAUL R.	ATTORNEY GENERAL	146,730.00
170	EDUCATION, STATE DEPARTMENT OF	CRITCHFIELD, DEBORAH D.	STATE SUPT OF PUB. I	128,690.00
150	TREASURER, STATE OFFICE OF THE	ELLSWORTH, JULIE A.	STATE TREASURER	128,690.00
100	SENATE, IDAHO	ADAMS, BENJAMIN D.	SENATORS	19,394.00
100	SENATE, IDAHO	ANTHON, KELLY A.	SENATORS	21,394.00
100	SENATE, IDAHO	BERNT, TREG A.	SENATORS	19,394.00
100	SENATE, IDAHO	BJERKE, CARL J.	SENATORS	19,394.00
100	SENATE, IDAHO	BURTENSHAW, VAN T.	SENATORS	19,394.00
100	SENATE, IDAHO	CARLSON, LUCINDA J.	SENATORS	19,394.00
100	SENATE, IDAHO	COOK, KEVIN J.	SENATORS	19,394.00
100	SENATE, IDAHO	DEN HARTOG, LORI M.	SENATORS	19,394.00
100	SENATE, IDAHO	FOREMAN, DANIEL D.	SENATORS	19,394.00
100	SENATE, IDAHO	GROW, CECIL S.	SENATORS	19,394.00
100	SENATE, IDAHO	GUTHRIE JR, JAMES K.	SENATORS	19,394.00
100	SENATE, IDAHO	HARRIS, MARK R.	SENATORS	19,394.00
100	SENATE, IDAHO	HART, PHILIP L.	SENATORS	19,394.00
100	SENATE, IDAHO	HERNDON, SCOTT M.	SENATORS	19,394.00

Report shows Appt. Type Combinations equal to NEE, NEJ, NEL, NGE, NGJ, NGL

Agency Code	Agency	Employee Name	Title	Annual Salary
100	SENATE, IDAHO	JUST, JAMES R.	SENATORS	19,394.00
100	SENATE, IDAHO	LAKEY, TODD M.	SENATORS	19,394.00
100	SENATE, IDAHO	LEE, ABBY .	SENATORS	19,394.00
100	SENATE, IDAHO	LENNEY, BRIAN S.	SENATORS	19,394.00
100	SENATE, IDAHO	LENT, DAVID L.	SENATORS	19,394.00
100	SENATE, IDAHO	NICHOLS, TAMMY .	SENATORS	19,394.00
100	SENATE, IDAHO	OKUNIEWICZ, DOUGLAS M.	SENATORS	19,394.00
100	SENATE, IDAHO	RABE, ALISON M.	SENATORS	19,394.00
100	SENATE, IDAHO	RICKS, DOUGLAS T.	SENATORS	19,394.00
100	SENATE, IDAHO	RUCHTI, JAMES D.	SENATORS	19,394.00
100	SENATE, IDAHO	SCHROEDER, GEOFFREY A.	SENATORS	19,394.00
100	SENATE, IDAHO	SEMMELROTH, CARRIE L.	SENATORS	19,394.00
100	SENATE, IDAHO	TAYLOR, RONALD C.	SENATORS	19,394.00
100	SENATE, IDAHO	TOEWS, BENJAMIN L.	SENATORS	19,394.00
100	SENATE, IDAHO	TRAKEL, CHRISTOPHER T.	SENATORS	19,394.00
100	SENATE, IDAHO	VAN ORDEN, JULIE A.	SENATORS	19,394.00
100	SENATE, IDAHO	WARD-ENGELKING, JANE M.	SENATORS	19,394.00
100	SENATE, IDAHO	WINDER, CHARLES L.	SENATE PRO TEM	24,394.00
100	SENATE, IDAHO	WINTROW, MELISSA M.	SENATORS	21,394.00
100	SENATE, IDAHO	WRIGHT HARTGEN, LINDA E.	SENATORS	19,394.00
100	SENATE, IDAHO	ZUIDERVELD, GLENNEDA R.	SENATORS	19,394.00

Report shows Appt. Type Combinations equal to NEE, NEJ, NEL, NGE, NGJ, NGL

Agency Code	Agency	Employee Name	Title	Annual Salary
101	HOUSE OF REPRESENTATIVES	ALFIERI, JOSEPH R.	REPRESENTATIVES	19,394.00
101	HOUSE OF REPRESENTATIVES	ALLGOOD, CHRISTOPHER M.	REPRESENTATIVES	19,394.00
101	HOUSE OF REPRESENTATIVES	ANDRUS, KEVIN L.	REPRESENTATIVES	19,394.00
101	HOUSE OF REPRESENTATIVES	BARBIERI, VITO .	REPRESENTATIVES	19,394.00
101	HOUSE OF REPRESENTATIVES	BERCH, STEVEN A.	REPRESENTATIVES	19,394.00
101	HOUSE OF REPRESENTATIVES	BLANKSMA, MEGAN C.	REPRESENTATIVES	21,394.00
101	HOUSE OF REPRESENTATIVES	BUNDY, MATTHEW J.	REPRESENTATIVES	19,394.00
101	HOUSE OF REPRESENTATIVES	BURNS, NED W.	REPRESENTATIVES	19,394.00
101	HOUSE OF REPRESENTATIVES	CANNON, DAVID M.	REPRESENTATIVES	19,394.00
101	HOUSE OF REPRESENTATIVES	CHEATUM, RICHARD W.	REPRESENTATIVES	19,394.00
101	HOUSE OF REPRESENTATIVES	CHEW, SUSAN B.	REPRESENTATIVES	19,394.00
101	HOUSE OF REPRESENTATIVES	CLOW, LANCE W.	REPRESENTATIVES	19,394.00
101	HOUSE OF REPRESENTATIVES	CORNILLES, JEFFREY J.	REPRESENTATIVES	19,394.00
101	HOUSE OF REPRESENTATIVES	CRANE, BRENT J.	REPRESENTATIVES	19,394.00
101	HOUSE OF REPRESENTATIVES	CRANE, RONALD J.	REPRESENTATIVES	19,394.00
101	HOUSE OF REPRESENTATIVES	DIXON, CHENELE .	REPRESENTATIVES	19,394.00
101	HOUSE OF REPRESENTATIVES	DIXON, SAGE G.	REPRESENTATIVES	19,394.00
101	HOUSE OF REPRESENTATIVES	DURRANT, MELISSA A.	REPRESENTATIVES	19,394.00
101	HOUSE OF REPRESENTATIVES	EHARDT, BARBARA D.	REPRESENTATIVES	19,394.00
101	HOUSE OF REPRESENTATIVES	EHLERS, JEFFREY M.	REPRESENTATIVES	19,394.00
101	HOUSE OF REPRESENTATIVES	ERICKSON, MARCO A.	REPRESENTATIVES	19,394.00

Report shows Appt. Type Combinations equal to NEE, NEJ, NEL, NGE, NGJ, NGL

Agency Code	Agency	Employee Name	Title	Annual Salary
101	HOUSE OF REPRESENTATIVES	FURNISS, RODNEY G.	REPRESENTATIVES	19,394.00
101	HOUSE OF REPRESENTATIVES	GALAVIZ, SONIA R.	REPRESENTATIVES	19,394.00
101	HOUSE OF REPRESENTATIVES	GALLAGHER, JACYN A.	REPRESENTATIVES	19,394.00
101	HOUSE OF REPRESENTATIVES	GANNON, JOHN L.	REPRESENTATIVES	19,394.00
101	HOUSE OF REPRESENTATIVES	GARNER, DANIEL S.	REPRESENTATIVES	19,394.00
101	HOUSE OF REPRESENTATIVES	GREEN, BROOKE J.	REPRESENTATIVES	19,394.00
101	HOUSE OF REPRESENTATIVES	HANDY, CLAY D.	REPRESENTATIVES	19,394.00
101	HOUSE OF REPRESENTATIVES	HAWKINS, DALE R.	REPRESENTATIVES	19,394.00
101	HOUSE OF REPRESENTATIVES	HEALEY, DORI A.	REPRESENTATIVES	19,394.00
101	HOUSE OF REPRESENTATIVES	HILL, EDWARD H.	REPRESENTATIVES	19,394.00
101	HOUSE OF REPRESENTATIVES	HOLTZCLAW, JAMES D.	REPRESENTATIVES	19,394.00
101	HOUSE OF REPRESENTATIVES	HORMAN, WENDY S.	REPRESENTATIVES	19,394.00
101	HOUSE OF REPRESENTATIVES	KINGSLEY, MICHAEL L.	REPRESENTATIVES	19,394.00
101	HOUSE OF REPRESENTATIVES	LAMBERT, KRISTINA K.	REPRESENTATIVES	19,394.00
101	HOUSE OF REPRESENTATIVES	LANTING, GREGORY L.	REPRESENTATIVES	19,394.00
101	HOUSE OF REPRESENTATIVES	MANWARING, DUSTIN W.	REPRESENTATIVES	19,394.00
101	HOUSE OF REPRESENTATIVES	MATHIAS, CHRISTOPHER P.	REPRESENTATIVES	19,394.00
101	HOUSE OF REPRESENTATIVES	MCCANN, LORI A.	REPRESENTATIVES	19,394.00
101	HOUSE OF REPRESENTATIVES	MCQUEEN, JUDITH L.	REPRESENTATIVES	19,394.00
101	HOUSE OF REPRESENTATIVES	MENDIVE, RONALD J.	REPRESENTATIVES	19,394.00
101	HOUSE OF REPRESENTATIVES	MICKELSEN, STEPHANIE J.	REPRESENTATIVES	19,394.00

Report shows Appt. Type Combinations equal to NEE, NEJ, NEL, NGE, NGJ, NGL

Agency Code	Agency	Employee Name	Title	Annual Salary
101	HOUSE OF REPRESENTATIVES	MILLER, CLARENCE S.	REPRESENTATIVES	19,394.00
101	HOUSE OF REPRESENTATIVES	MITCHELL, BRANDON M.	REPRESENTATIVES	19,394.00
101	HOUSE OF REPRESENTATIVES	MONKS, JASON A.	REPRESENTATIVES	19,394.00
101	HOUSE OF REPRESENTATIVES	MOYLE, MICHAEL E.	REPRESENTATIVES	24,394.00
101	HOUSE OF REPRESENTATIVES	NASH, COLIN M.	REPRESENTATIVES	19,394.00
101	HOUSE OF REPRESENTATIVES	NECOCHEA, LAUREN S.	REPRESENTATIVES	19,394.00
101	HOUSE OF REPRESENTATIVES	NELSEN, JACK S.	REPRESENTATIVES	19,394.00
101	HOUSE OF REPRESENTATIVES	PALMER, JOE A.	REPRESENTATIVES	19,394.00
101	HOUSE OF REPRESENTATIVES	PETZKE, JAMES L.	REPRESENTATIVES	19,394.00
101	HOUSE OF REPRESENTATIVES	PICKETT, DOUGLAS T.	REPRESENTATIVES	19,394.00
101	HOUSE OF REPRESENTATIVES	PRICE, ELAINE M.	REPRESENTATIVES	19,394.00
101	HOUSE OF REPRESENTATIVES	RAYBOULD, BRITTNEY.	REPRESENTATIVES	19,394.00
101	HOUSE OF REPRESENTATIVES	RAYMOND, JERALD D.	REPRESENTATIVES	19,394.00
101	HOUSE OF REPRESENTATIVES	REDMAN, JORDAN R.	REPRESENTATIVES	19,394.00
101	HOUSE OF REPRESENTATIVES	ROBERTS, NATHAN P.	REPRESENTATIVES	19,394.00
101	HOUSE OF REPRESENTATIVES	RUBEL-PASCHKE, ILANA S.	REPRESENTATIVES	21,394.00
101	HOUSE OF REPRESENTATIVES	SAUTER, MARK P.	REPRESENTATIVES	19,394.00
101	HOUSE OF REPRESENTATIVES	SCOTT, HEATHER N.	REPRESENTATIVES	19,394.00
101	HOUSE OF REPRESENTATIVES	SHEPHERD, CHARLIE A.	REPRESENTATIVES	19,394.00
101	HOUSE OF REPRESENTATIVES	SKAUG, BRUCE D.	REPRESENTATIVES	19,394.00
101	HOUSE OF REPRESENTATIVES	TANNER, JOSHUA L.	REPRESENTATIVES	19,394.00

Report shows Appt. Type Combinations equal to NEE, NEJ, NEL, NGE, NGJ, NGL

Agency Code	Agency	Employee Name	Title	Annual Salary
101	HOUSE OF REPRESENTATIVES	VANDER WOUDE, JOHN .	REPRESENTATIVES	19,394.00
101	HOUSE OF REPRESENTATIVES	WEBER, JON .	REPRESENTATIVES	19,394.00
101	HOUSE OF REPRESENTATIVES	WHEELER, JOSHUA D.	REPRESENTATIVES	19,394.00
101	HOUSE OF REPRESENTATIVES	WISNIEWSKI, WIESLAW A.	REPRESENTATIVES	19,394.00
101	HOUSE OF REPRESENTATIVES	WROTEN, KENNETH W.	REPRESENTATIVES	19,394.00
101	HOUSE OF REPRESENTATIVES	YAMAMOTO SASAKI, JULIE K.	REPRESENTATIVES	19,394.00
101	HOUSE OF REPRESENTATIVES	YOUNG, JULIANNE .	REPRESENTATIVES	19,394.00
110	JUDICIAL BRANCH	BEVAN, G R.	CHIEF JUSTICE	163,400.00
110	JUDICIAL BRANCH	BRODY, ROBYN M.	JUSTICE	160,400.00
110	JUDICIAL BRANCH	MOELLER, GREGORY W.	JUSTICE	160,400.00
110	JUDICIAL BRANCH	STEGNER, JOHN R.	JUSTICE	160,400.00
110	JUDICIAL BRANCH	ZAHN, COLLEEN D.	JUSTICE	160,400.00
110	JUDICIAL BRANCH	LORELLO, JESSICA M.	CHIEF JUDGE-COA	153,400.00
110	JUDICIAL BRANCH	BRAILSFORD, AMANDA K.	COURT OF APPEALS JUD	150,400.00
110	JUDICIAL BRANCH	GRATTON, DAVID W.	COURT OF APPEALS JUD	150,400.00
110	JUDICIAL BRANCH	HUSKEY, MOLLY J.	COURT OF APPEALS JUD	150,400.00
110	JUDICIAL BRANCH	CARNAROLI, RUDOLPH E.	ADMINISTRATIVE JUDGE	147,400.00
110	JUDICIAL BRANCH	HIPPLER, S J.	ADMINISTRATIVE JUDGE	147,400.00
110	JUDICIAL BRANCH	JUDGE, JOHN C.	ADMINISTRATIVE JUDGE	147,400.00
110	JUDICIAL BRANCH	MEYER, CYNTHIA K.	ADMINISTRATIVE JUDGE	147,400.00
110	JUDICIAL BRANCH	VANDERVELDE, DAVIS F.	ADMINISTRATIVE JUDGE	147,400.00

Report shows Appt. Type Combinations equal to NEE, NEJ, NEL, NGE, NGJ, NGL

Agency Code	Agency	Employee Name	Title	Annual Salary
110	JUDICIAL BRANCH	WATKINS JR, DANE H.	ADMINISTRATIVE JUDGE	147,400.00
110	JUDICIAL BRANCH	WILDMAN, ERIC J.	ADMINISTRATIVE JUDGE	147,400.00
110	JUDICIAL BRANCH	BARTON, PETER G.	DISTRICT JUDGE	144,400.00
110	JUDICIAL BRANCH	BASKIN, NANCY A.	DISTRICT JUDGE	144,400.00
110	JUDICIAL BRANCH	BERECZ, LAMONT C.	DISTRICT JUDGE	144,400.00
110	JUDICIAL BRANCH	BOYCE, STEVEN W.	DISTRICT JUDGE	144,400.00
110	JUDICIAL BRANCH	BRODY, JONATHAN P.	DISTRICT JUDGE	144,400.00
110	JUDICIAL BRANCH	BROWN, MITCHELL W.	DISTRICT JUDGE	144,400.00
110	JUDICIAL BRANCH	BUCHANAN, BARBARA A.	DISTRICT JUDGE	144,400.00
110	JUDICIAL BRANCH	CAWTHON, JAMES S.	DISTRICT JUDGE	144,400.00
110	JUDICIAL BRANCH	CHRISTENSEN, RICHARD S.	DISTRICT JUDGE	144,400.00
110	JUDICIAL BRANCH	CLUFF, BENJAMIN J.	DISTRICT JUDGE	144,400.00
110	JUDICIAL BRANCH	COURTNEY, ANDREA L.	DISTRICT JUDGE	144,400.00
110	JUDICIAL BRANCH	DUGGAN, BARBARA A.	DISTRICT JUDGE	144,400.00
110	JUDICIAL BRANCH	EMORY, ROSEMARY A.	DISTRICT JUDGE	144,400.00
110	JUDICIAL BRANCH	EVANS, MICHELLE M.	DISTRICT JUDGE	144,400.00
110	JUDICIAL BRANCH	FITZMAURICE, GREGORY.	DISTRICT JUDGE	144,400.00
110	JUDICIAL BRANCH	FLEMING, THEODORE J.	DISTRICT JUDGE	144,400.00
110	JUDICIAL BRANCH	GABIOLA, JAVIER L.	DISTRICT JUDGE	144,400.00
110	JUDICIAL BRANCH	GASKILL, JAY P.	DISTRICT JUDGE	144,400.00
110	JUDICIAL BRANCH	GREEN, ADAM H.	DISTRICT JUDGE	144,400.00

Report shows Appt. Type Combinations equal to NEE, NEJ, NEL, NGE, NGJ, NGL

Agency Code	Agency	Employee Name	Title	Annual Salary
110	JUDICIAL BRANCH	GROVE, RANDALL S.	DISTRICT JUDGE	144,400.00
110	JUDICIAL BRANCH	HARRIS, ROGER B.	DISTRICT JUDGE	144,400.00
110	JUDICIAL BRANCH	HOAGLAND, S A.	DISTRICT JUDGE	144,400.00
110	JUDICIAL BRANCH	MEDEMA, JONATHAN M.	DISTRICT JUDGE	144,400.00
110	JUDICIAL BRANCH	MILLER, PATRICK J.	DISTRICT JUDGE	144,400.00
110	JUDICIAL BRANCH	MITCHELL, J T.	DISTRICT JUDGE	144,400.00
110	JUDICIAL BRANCH	MONSON, MARK T.	DISTRICT JUDGE	144,400.00
110	JUDICIAL BRANCH	NAFTZ, ROBERT C.	DISTRICT JUDGE	144,400.00
110	JUDICIAL BRANCH	NORTON, LYNN G.	DISTRICT JUDGE	144,400.00
110	JUDICIAL BRANCH	O'NEILL, DERRICK J.	DISTRICT JUDGE	144,400.00
110	JUDICIAL BRANCH	PETTY, GENE A.	DISTRICT JUDGE	144,400.00
110	JUDICIAL BRANCH	PICKETT, BRUCE L.	DISTRICT JUDGE	144,400.00
110	JUDICIAL BRANCH	REARDON, M J.	DISTRICT JUDGE	144,400.00
110	JUDICIAL BRANCH	ROKER, MATTHEW J.	DISTRICT JUDGE	144,400.00
110	JUDICIAL BRANCH	SCOTT, JASON D.	DISTRICT JUDGE	144,400.00
110	JUDICIAL BRANCH	SIMPSON, DARREN B.	DISTRICT JUDGE	144,400.00
110	JUDICIAL BRANCH	THOMPSON, STEVAN H.	DISTRICT JUDGE	144,400.00
110	JUDICIAL BRANCH	TRIBE, MICHAEL P.	DISTRICT JUDGE	144,400.00
110	JUDICIAL BRANCH	WHITNEY, THOMAS W.	DISTRICT JUDGE	144,400.00
110	JUDICIAL BRANCH	WHYTE, MICHAEL J.	DISTRICT JUDGE	144,400.00
110	JUDICIAL BRANCH	WILLIAMSON, NED C.	DISTRICT JUDGE	144,400.00

Report shows Appt. Type Combinations equal to NEE, NEJ, NEL, NGE, NGJ, NGL

Agency Code	Agency	Employee Name	Title	Annual Salary
110	JUDICIAL BRANCH	YEE WALLACE, CYNTHIA L.	DISTRICT JUDGE	144,400.00
110	JUDICIAL BRANCH	ABENROTH, DOUGLAS G.	MAGISTRATE JUDGE	132,400.00
110	JUDICIAL BRANCH	ALIDJANI, FAFA .	MAGISTRATE JUDGE	132,400.00
110	JUDICIAL BRANCH	ASH, BRENDAN L.	MAGISTRATE JUDGE	132,400.00
110	JUDICIAL BRANCH	AXLINE, SCOTT E.	MAGISTRATE JUDGE	132,400.00
110	JUDICIAL BRANCH	BAILEY, RANSOM J.	MAGISTRATE JUDGE	132,400.00
110	JUDICIAL BRANCH	BARRETT JR, JAMES H.	MAGISTRATE JUDGE	132,400.00
110	JUDICIAL BRANCH	BEVER, MATTHEW R.	MAGISTRATE JUDGE	132,400.00
110	JUDICIAL BRANCH	BIETER, CHRISTOPHER M.	MAGISTRATE JUDGE	132,400.00
110	JUDICIAL BRANCH	BROWNSON MCDEVITT, ANNIE O.	MAGISTRATE JUDGE	132,400.00
110	JUDICIAL BRANCH	BURROWS, DARTANYON G.	MAGISTRATE JUDGE	132,400.00
110	JUDICIAL BRANCH	CAFFERTY, JOHN A.	MAGISTRATE JUDGE	132,400.00
110	JUDICIAL BRANCH	CALDWELL, ROBERT J.	MAGISTRATE JUDGE	132,400.00
110	JUDICIAL BRANCH	CALL, ANSON L.	MAGISTRATE JUDGE	132,400.00
110	JUDICIAL BRANCH	CAMPBELL, CALVIN H.	MAGISTRATE JUDGE	132,400.00
110	JUDICIAL BRANCH	CANNON, BLAINE P.	MAGISTRATE JUDGE	132,400.00
110	JUDICIAL BRANCH	CLARK, DANIEL R.	MAGISTRATE JUDGE	132,400.00
110	JUDICIAL BRANCH	CLARK, SUSAN M.	MAGISTRATE JUDGE	132,400.00
110	JUDICIAL BRANCH	CLARK, THOMAS W.	MAGISTRATE JUDGE	132,400.00
110	JUDICIAL BRANCH	COCKERILLE, ROGER E.	MAGISTRATE JUDGE	132,400.00
110	JUDICIAL BRANCH	COLSON, CLEVE B.	MAGISTRATE JUDGE	132,400.00

Report shows Appt. Type Combinations equal to NEE, NEJ, NEL, NGE, NGJ, NGL

Agency Code	Agency	Employee Name	Title	Annual Salary
110	JUDICIAL BRANCH	COMBO, JAMES F.	MAGISTRATE JUDGE	132,400.00
110	JUDICIAL BRANCH	COUSIN, DAVID W.	MAGISTRATE JUDGE	132,400.00
110	JUDICIAL BRANCH	DALE, KIRA L.	MAGISTRATE JUDGE	132,400.00
110	JUDICIAL BRANCH	DARRINGTON, TIMOTHY S.	MAGISTRATE JUDGE	132,400.00
110	JUDICIAL BRANCH	DEAN, MICHAEL D.	MAGISTRATE JUDGE	132,400.00
110	JUDICIAL BRANCH	DENNERT, WILEY R.	MAGISTRATE JUDGE	132,400.00
110	JUDICIAL BRANCH	DEPEW, STACEY.	MAGISTRATE JUDGE	132,400.00
110	JUDICIAL BRANCH	DINGELDEIN, ADAM D.	MAGISTRATE JUDGE	132,400.00
110	JUDICIAL BRANCH	DOLAN, DANIEL M.	MAGISTRATE JUDGE	132,400.00
110	JUDICIAL BRANCH	DOWELL, RYAN K.	MAGISTRATE JUDGE	132,400.00
110	JUDICIAL BRANCH	EAMES, DAVID B.	MAGISTRATE JUDGE	132,400.00
110	JUDICIAL BRANCH	ECKHART, ANNA M.	MAGISTRATE JUDGE	132,400.00
110	JUDICIAL BRANCH	EDDINS, FAREN Z.	MAGISTRATE JUDGE	132,400.00
110	JUDICIAL BRANCH	ELLIS, ANDREW N.	MAGISTRATE JUDGE	132,400.00
110	JUDICIAL BRANCH	FERGUSON, B A.	MAGISTRATE JUDGE	132,400.00
110	JUDICIAL BRANCH	FORTIER, LAURIE A.	MAGISTRATE JUDGE	132,400.00
110	JUDICIAL BRANCH	GARBETT, R T.	MAGISTRATE JUDGE	132,400.00
110	JUDICIAL BRANCH	GARDNER, STEVEN A.	MAGISTRATE JUDGE	132,400.00
110	JUDICIAL BRANCH	GARDUNIA, THERESA .	MAGISTRATE JUDGE	132,400.00
110	JUDICIAL BRANCH	GAUCHAY, KENT W.	MAGISTRATE JUDGE	132,400.00
110	JUDICIAL BRANCH	GLERUM, DANICA M.	MAGISTRATE JUDGE	132,400.00

Report shows Appt. Type Combinations equal to NEE, NEJ, NEL, NGE, NGJ, NGL

Agency Code	Agency	Employee Name	Title	Annual Salary
110	JUDICIAL BRANCH	GULSTROM, CHAD W.	MAGISTRATE JUDGE	132,400.00
110	JUDICIAL BRANCH	HAEMMERLE, JENNIFER L.	MAGISTRATE JUDGE	132,400.00
110	JUDICIAL BRANCH	HAMILTON, RACHEL M.	MAGISTRATE JUDGE	132,400.00
110	JUDICIAL BRANCH	HANSEN, SCOTT H.	MAGISTRATE JUDGE	132,400.00
110	JUDICIAL BRANCH	HARDEN, TERA A.	MAGISTRATE JUDGE	132,400.00
110	JUDICIAL BRANCH	HARMER, BENJAMIN .	MAGISTRATE JUDGE	132,400.00
110	JUDICIAL BRANCH	HOOSTE, DAVID A.	MAGISTRATE JUDGE	132,400.00
110	JUDICIAL BRANCH	HUNN, ERIC S.	MAGISTRATE JUDGE	132,400.00
110	JUDICIAL BRANCH	HUNT, DAVID M.	MAGISTRATE JUDGE	132,400.00
110	JUDICIAL BRANCH	JACKSON, ROBERT L.	MAGISTRATE JUDGE	132,400.00
110	JUDICIAL BRANCH	JAMESON, REGAN C.	MAGISTRATE JUDGE	132,400.00
110	JUDICIAL BRANCH	JARMAN, CAROL A.	MAGISTRATE JUDGE	132,400.00
110	JUDICIAL BRANCH	JUDD, DAVID H.	MAGISTRATE JUDGE	132,400.00
110	JUDICIAL BRANCH	JULIAN, JUSTIN W.	MAGISTRATE JUDGE	132,400.00
110	JUDICIAL BRANCH	JURRIES, JILL S.	MAGISTRATE JUDGE	132,400.00
110	JUDICIAL BRANCH	KERSHAW, THOMAS D.	MAGISTRATE JUDGE	132,400.00
110	JUDICIAL BRANCH	KIBODEAUX, JOANNE M.	MAGISTRATE JUDGE	132,400.00
110	JUDICIAL BRANCH	KIMBALL, ADAM C.	MAGISTRATE JUDGE	132,400.00
110	JUDICIAL BRANCH	LAGGIS, PAUL S.	MAGISTRATE JUDGE	132,400.00
110	JUDICIAL BRANCH	LEE, BRIAN D.	MAGISTRATE JUDGE	132,400.00
110	JUDICIAL BRANCH	LOJEK, MICHAEL W.	MAGISTRATE JUDGE	132,400.00

Report shows Appt. Type Combinations equal to NEE, NEJ, NEL, NGE, NGJ, NGL

Agency Code	Agency	Employee Name	Title	Annual Salary
110	JUDICIAL BRANCH	LOTHSPEICH, JOHN B.	MAGISTRATE JUDGE	132,400.00
110	JUDICIAL BRANCH	MACGREGOR IRBY, M C.	MAGISTRATE JUDGE	132,400.00
110	JUDICIAL BRANCH	MALLARD, MICHELLE F.	MAGISTRATE JUDGE	132,400.00
110	JUDICIAL BRANCH	MANWEILER, DAVID .	MAGISTRATE JUDGE	132,400.00
110	JUDICIAL BRANCH	MARSHALL, MEGAN E.	MAGISTRATE JUDGE	132,400.00
110	JUDICIAL BRANCH	MCLENNAN, MICHAEL E.	MAGISTRATE JUDGE	132,400.00
110	JUDICIAL BRANCH	MEIENHOFER, JOHN .	MAGISTRATE JUDGE	132,400.00
110	JUDICIAL BRANCH	MEULENBERG, LORI T.	MAGISTRATE JUDGE	132,400.00
110	JUDICIAL BRANCH	MICHAELSON, KERRY E.	MAGISTRATE JUDGE	132,400.00
110	JUDICIAL BRANCH	OLDS, VICTORIA A.	MAGISTRATE JUDGE	132,400.00
110	JUDICIAL BRANCH	ONANUBOSI, DAYO O.	MAGISTRATE JUDGE	132,400.00
110	JUDICIAL BRANCH	ORR, DEBRA A.	MAGISTRATE JUDGE	132,400.00
110	JUDICIAL BRANCH	OXENDINE STUTZKE, KEISHA .	MAGISTRATE JUDGE	132,400.00
110	JUDICIAL BRANCH	PAYNE, JEFF P.	MAGISTRATE JUDGE	132,400.00
110	JUDICIAL BRANCH	PETERSON, CLARK A.	MAGISTRATE JUDGE	132,400.00
110	JUDICIAL BRANCH	PITTMAN, ROSS D.	MAGISTRATE JUDGE	132,400.00
110	JUDICIAL BRANCH	RAMALINGAM, SUNIL .	MAGISTRATE JUDGE	132,400.00
110	JUDICIAL BRANCH	RANDLES, DESTRY W.	MAGISTRATE JUDGE	132,400.00
110	JUDICIAL BRANCH	ROBINSON, CASEY U.	MAGISTRATE JUDGE	132,400.00
110	JUDICIAL BRANCH	SAVAGE, R L.	MAGISTRATE JUDGE	132,400.00
110	JUDICIAL BRANCH	SCHELSTRATE, MATTHEW B.	MAGISTRATE JUDGE	132,400.00

Report shows Appt. Type Combinations equal to NEE, NEJ, NEL, NGE, NGJ, NGL

Agency Code	Agency	Employee Name	Title	Annual Salary
110	JUDICIAL BRANCH	SEUBERT, KARIN R.	MAGISTRATE JUDGE	132,400.00
110	JUDICIAL BRANCH	SMITH, TYLER D.	MAGISTRATE JUDGE	132,400.00
110	JUDICIAL BRANCH	STOW, JAMES D.	MAGISTRATE JUDGE	132,400.00
110	JUDICIAL BRANCH	SULLIVAN, THOMAS A.	MAGISTRATE JUDGE	132,400.00
110	JUDICIAL BRANCH	THOMPSON, AARON N.	MAGISTRATE JUDGE	132,400.00
110	JUDICIAL BRANCH	THOMPSON, MATTHEW R.	MAGISTRATE JUDGE	132,400.00
110	JUDICIAL BRANCH	TOLLEFSON, THEODORE S.	MAGISTRATE JUDGE	132,400.00
110	JUDICIAL BRANCH	TUCKER, COURTNIE R.	MAGISTRATE JUDGE	132,400.00
110	JUDICIAL BRANCH	WALKER, DIANE M.	MAGISTRATE JUDGE	132,400.00
110	JUDICIAL BRANCH	WALKER, JASON D.	MAGISTRATE JUDGE	132,400.00
110	JUDICIAL BRANCH	WALSH, MAYLI A.	MAGISTRATE JUDGE	132,400.00
110	JUDICIAL BRANCH	WINGROVE, ABRAHAM E.	MAGISTRATE JUDGE	132,400.00
110	JUDICIAL BRANCH	WOOLF, ANDREW R.	MAGISTRATE JUDGE	132,400.00
Total Count o	f Elected Officials	265		

Agency	Agency Code	Employee Name	Title	Annual Salary
ADMINISTRATION, DEPARTMENT OF	200	REYNOLDS, DONALD K.	DIRECTOR- DEPT OF AD	\$140,400.00
ADMINISTRATIVE HEARINGS, OFFICE OF	460	NICKELS, BRYAN A.	CHIEF ADMIN HEARING	\$132,392.00
AGING, COMMISSION ON	187	TAYLOR, JUDY B.	DIRECTOR	\$112,320.00
AGRICULTURE, DEPARTMENT OF	210	GOULD, CECELIA R.	DIRECTOR- DEPT OF AG	\$166,732.80
ARTS, IDAHO COMMISSION ON THE	196	FAISON, MICHAEL B.	EXECUTIVE DIRECTOR	\$94,286.40
ATTORNEY GENERAL, OFFICE OF THE	160	LABRADOR, RAUL R.	ATTORNEY GENERAL	\$146,730.00
BLIND AND VISUALLY IMPAIRED, COMMISSION FOR THE	189	CUNNINGHAM, ELIZABETH J.	ADMINISTRATOR	\$111,592.00
BOISE STATE UNIVERSITY	512	TROMP, MARLENE.	PRESIDENT	\$437,777.60
BRAND INSPECTOR, STATE	331	BURLILE, CODY D.	STATE BRAND INSPECTO	\$79,081.60
CAREER-TECHNICAL EDUCATION, DIVISION OF	503	LONG, CLAY B.	STATE ADMINISTRATOR-	\$137,550.40
COMMERCE, DEPARTMENT OF	220	KEALEY, THOMAS F.	DIRECTOR	\$156,915.20
CONSERVATION, OFFICE OF SPECIES	195	EDMONDSON, MICHAEL R.	ADMINISTRATOR-SPECIE	\$104,436.80
CONSERVATION, SOIL AND WATER COMMISSION	215	TREFZ, DELWYNE L.	ADM OFFICER-SOIL CON	\$97,697.60
CONTROLLER, OFFICE OF THE STATE	140	WOOLF, BRANDON D.	STATE CONTROLLER	\$128,690.00
CORRECTION, DEPARTMENT OF	230	TEWALT, JOSH D.	DIRECTOR-CORRECTION	\$178,880.00
CORRECTIONAL INDUSTRIES	231	PLIMPTON, TODD A.	CI DIVISION CHIEF	\$124,238.40
DIVISION OF OCCUPATIONAL AND PROFESSIONAL LICENSES	427	BARRON, RUSSELL S.	DIVISION ADMINISTRAT	\$140,649.60
DRUG POLICY, OFFICE OF	198	KING, MARIANNE C.	DIRECTOR OFF OF DRUG	\$91,041.60
EDUCATION, STATE BOARD OF	501	FREEMAN, MATTHEW J.	EXECUTIVE DIRECTOR	\$173,305.60

^{**} Daily Rate - Board Member

Agency	Agency Code	Employee Name	Title	Annual Salary
EDUCATION, STATE DEPARTMENT OF	170	CRITCHFIELD, DEBORAH D.	STATE SUPT OF PUB. I	\$128,690.00
ENDOWMENT FUND INVESTMENT BOARD	322	ANTON, CHRISTIAN J.	INVESTMENT MANAGER	\$234,998.40
ENERGY AND MINERAL RESOURCES, OFFICE OF	199	STOVER, RICHARD W.	ADMINISTRATOR	\$130,000.00
ENVIRONMENTAL QUALITY, DEPARTMENT OF	245	BYRNE, JESS D.	DIRECTOR, DEQ	\$147,451.20
FINANCE, DEPARTMENT OF	250	PERKINS, PATRICIA R.	DIRECTOR	\$160,992.00
FINANCIAL MANAGEMENT, DIVISION OF	180	ADAMS, ALEX J.	ADMINISTRATOR-DFM	\$163,072.00
FISH AND GAME, DEPARTMENT OF	260	SCHRIEVER, EDWARD B.	DIRECTOR	\$165,276.80
GOVERNOR, OFFICE OF THE	181	LITTLE, BRAD J.	GOVERNOR	\$151,400.00
HEALTH AND WELFARE, DEPARTMENT OF	270	JEPPESEN, DAVID J.	DIRECTOR	\$208,499.20
HISPANIC AFFAIRS, IDAHO COMMISSION ON	441	GONZALEZ, MARGIE A.	EXEC DIRECTOR	\$84,843.20
HISTORICAL SOCIETY, IDAHO STATE	522	GALLIMORE, JANET L.	DIR-HISTORICAL SOCIE	\$119,995.20
HOUSE OF REPRESENTATIVES	101	MOYLE, MICHAEL E.	REPRESENTATIVES	\$24,394.00
HUMAN RESOURCES, DIVISION OF	194	WOLFF, LORI A.	ADMINISTRATOR	\$158,662.40
IDAHO STATE UNIVERSITY	513	SATTERLEE, KEVIN D.	PRESIDENT	\$420,000.00
INDEPENDENT LIVING COUNCIL	905	LEVITON, MARIE E.	EXEC DIRECTOR, SILC	\$78,395.20
INDUSTRIAL COMMISSION	300	GUTIERREZ, GEORGE .	DIRECTOR	\$110,760.00
INFORMATION TECHNOLOGY SERVICES, OFFICE OF	177	GONZALEZ, CRUZ A.	ADMINISTRATOR - ITS	\$151,840.00
INSURANCE FUND, STATE	186	FERGUSON, RICHARD D.	EXECUTIVE	\$375,003.20
INSURANCE, DEPARTMENT OF	280	CAMERON, DEAN L.	DIRECTOR OF INSURANC	\$138,985.60
JUDICIAL BRANCH	110	OMUNDSON, SARA B.	ADMINISTRATIVE DIREC	\$161,451.00

^{**} Daily Rate - Board Member

Agency	Agency Code	Employee Name	Title	Annual Salary
JUVENILE CORRECTIONS, DEPARTMENT OF	285	PROW, MONTY L.	DIRECTOR, DJC	\$129,334.40
LABOR, DEPARTMENT OF	240	REVIER, JANI L.	DIRECTOR, LABOR	\$167,003.20
LANDS, DEPARTMENT OF	320	MILLER, DUSTIN T.	DIRECTOR	\$146,889.60
LAVA HOT SPRINGS FOUNDATION	341	KOESTER, TYSON D.	EXECUTIVE DIRECTOR	\$82,700.80
LEGISLATIVE SERVICES OFFICE	102	KONDEFF, TERRI L.	DIRECTOR	\$158,350.40
LEWIS-CLARK STATE COLLEGE	511	PEMBERTON, CYNTHIA L.	PRESIDENT	\$275,000.00
LIBRARIES, IDAHO COMMISSION FOR	521	BAILEY-WHITE, STEPHANIE .	STATE LIBRARIAN	\$106,371.20
LIEUTENANT GOVERNOR, OFFICE OF THE	120	BEDKE, SCOTT C.	LIEUTENANT GOVERNOR	\$52,990.00
LIQUOR DIVISION, IDAHO STATE	185	ANDERSON, JEFFREY R.	ACTING DIRECTOR	\$0.00
LOTTERY COMMISSION, IDAHO STATE	440	ANDERSON, JEFFREY R.	EXECUTIVE DIRECTOR,	\$179,067.20
MILITARY DIVISION	190	GARSHAK, MICHAEL J.	ADJUTANT GENERAL	\$163,862.40
PARDONS AND PAROLE, COMMISSION OF	232	DOWELL, ASHLEY A.	EXEC DIR/PARDONS & P	\$130,624.00
PARKS AND RECREATION, DEPARTMENT OF	340	BUXTON, SUSAN E.	DIR-DEPT PARKS & REC	\$150,737.60
PERFORMANCE EVALUATIONS, OFFICE OF	104	MOHAN, RAKESH .	DIRECTOR LEG PERF EV	\$136,739.20
PERSI (PUBLIC EMPLOYEES RETIREMENT SYSTEM OF IDAHO	183	DRUM, DONALD D.	EXECUTIVE DIRECTOR	\$195,166.40
POLICE, IDAHO STATE	330	WILLS, KEDRICK R.	DIRECTOR-ISP	\$164,008.00
PUBLIC CHARTER SCHOOL COMMISSION	525	THOMPSON, JENNIFER J.	OSB DIRECTOR	\$115,564.80
PUBLIC TELEVISION	520	TUCKER, JEFF T.	GENERAL MANAGER	\$130,000.00
PUBLIC UTILITIES COMMISSION	900	HAMMOND JR, JOHN R.	PUC COMMISSIONER	\$120,246.00

^{**} Daily Rate - Board Member

Agency	Agency Code	Employee Name	Title	Annual Salary
PUBLIC UTILITIES COMMISSION	900	ANDERSON, ERIC R.	PUC COMMISSIONER	\$120,246.00
PUBLIC UTILITIES COMMISSION	900	CHATBURN, JOHN W.	PUC COMMISSIONER	\$120,246.00
RACING, STATE COMMISSION	332	VACANT		
SECRETARY OF STATE, IDAHO OFFICE OF THE	130	MCGRANE, PHILIP .	SECRETARY OF STATE	\$128,690.00
SENATE, IDAHO	100	WINDER, CHARLES L.	SENATE PRO TEM	\$24,394.00
STATE APPELLATE PUBLIC DEFENDER'S OFFICE	443	FREDERICKSEN, ERIC D.	CHIEF PUBLIC DEFENDE	\$130,478.40
STATE PUBLIC DEFENSE COMMISSION	437	ELLIOTT, KATHLEEN J.	EXEC DIRECTOR	\$106,142.40
STEM ACTION CENTER	179	SOLACE, CATY A.	EXEC DIRECTOR	\$106,080.00
TAX APPEALS, BOARD OF	351	POLLOCK, CYNTHIA .	DIRECTOR/CLERK TO TH	\$102,627.20
TAX COMMISSION, IDAHO STATE	352	BERNASCONI, JOHN L.	CHIEF OPERATING OFFI	\$153,129.60
TAX COMMISSION, IDAHO STATE	352	KATSILOMETES, TOM .	STATE TAX COMMISSION	\$111,376.00
TAX COMMISSION, IDAHO STATE	352	MCCRAY, JEFFERSON .	STATE TAX COMMISSION	\$111,376.00
TAX COMMISSION, IDAHO STATE	352	MOYLE, JANET L.	STATE TAX COMMISSION	\$111,376.00
TAX COMMISSION, IDAHO STATE	352	ZWYGART, JARED .	STATE TAX COMMISSION	\$111,376.00
TRANSPORTATION, DEPARTMENT OF	290	STOKES, LARRY S.	DIRECTOR TRANS DEPT	\$236,329.60
TREASURER, STATE OFFICE OF THE	150	ELLSWORTH, JULIE A.	STATE TREASURER	\$128,690.00
UNIVERSITY OF IDAHO	514	GREEN, C S.	PRESIDENT	\$440,980.80
VETERANS SERVICES	444	TSCHAMPL, MARK A.	ADMIN DIV OF VET AFF	\$127,774.40
VOCATIONAL REHABILITATION, IDAHO DIVISION OF	523	DONNELLAN, JANE W.	ADMINISTRATOR	\$130,956.80

^{**} Daily Rate - Board Member

EXHIBIT D PAGE 5

State Controller's Office State of Idaho Agency Heads As of: Jan 5, 2023

Agency	Agency Code	Employee Name	Title	Annual Salary
WATER RESOURCES, DEPARTMENT OF	360	SPACKMAN, GARY L.	DIRECTOR	\$138,923.20
WORKFORCE DEVELOPMENT COUNCIL	178	SECRIST, WENDI A.	EXECUTIVE DIRECTOR	\$107,972.80

Total Number of Agencies 79
Total Number of Agency Heads 78

Employee Name	Agency	Title	Annual Salary
AVALOS, ANDREW .	BOISE STATE UNIVERSITY	ATHLETIC-EXEMPT	\$1,475,011.20
RICE, LEON P.	BOISE STATE UNIVERSITY	ATHLETIC-EXEMPT	\$900,016.00
GREEN, C S.	UNIVERSITY OF IDAHO	PRESIDENT	\$440,980.80
TROMP, MARLENE.	BOISE STATE UNIVERSITY	PRESIDENT	\$437,777.60
DICKEY, JERAMIAH G.	BOISE STATE UNIVERSITY	EXECUTIVE DIRECTOR-M	\$429,915.20
SATTERLEE, KEVIN D.	IDAHO STATE UNIVERSITY	PRESIDENT	\$420,000.00
HAMDAN, BUSH B.	BOISE STATE UNIVERSITY	ATHLETIC-EXEMPT	\$400,004.80
FERGUSON, RICHARD D.	INSURANCE FUND, STATE	EXECUTIVE	\$375,003.20
BUCKWALTER, JOHN B.	BOISE STATE UNIVERSITY	VICE PRESIDENT	\$352,268.80
ESTEY, ALICIA S.	BOISE STATE UNIVERSITY	ASSOCIATE VICE PRESI	\$347,027.20
LAWRENCE, TORREY E.	UNIVERSITY OF IDAHO	PROVOST	\$332,342.40
SUGIYAMA, RICHELLE A.	PERSI (PUBLIC EMPLOYEES RETIREMENT SYSTEM OF IDAHO	CHIEF INVESTMENT OFF	\$319,987.20
BANNISTER, MARK.	BOISE STATE UNIVERSITY	DEAN	\$312,998.40
PRESNELL, GORDON H.	BOISE STATE UNIVERSITY	ATHLETIC-EXEMPT	\$308,110.40
SWEARINGEN, WESTON Z.	HEALTH AND WELFARE, DEPARTMENT OF	PHYSICIAN, MED DIREC	\$305,468.80
WILSON, J'DEE R.	HEALTH AND WELFARE, DEPARTMENT OF	PHYSICIAN, MED DIREC	\$305,468.80
ROARK, ANTHONY P.	BOISE STATE UNIVERSITY	FACULTY	\$298,064.00
GLENN, NANCY F.	BOISE STATE UNIVERSITY	VICE PRESIDENT	\$296,566.40
HAXBY, MICHAEL T.	INSURANCE FUND, STATE	EXECUTIVE	\$295,027.20
PHELAN, STACI M.	IDAHO STATE UNIVERSITY	ASSOCIATE VICE PRESI	\$294,771.00
	HEALTH AND WELFARE, DEPARTMENT OF	DIVISION ADMINISTRAT	

Executive Branch - Annual rate of pay in effect as of the pay period begin date for the 2nd payroll in January of each calendar year Legislative Branch - Annual rate of pay in effect as of the pay period begin date for the 2nd payroll in December of each calendar year Judicial Branch - Annual rate of pay in effect as of July 1st of each calendar year

Employee Name	Agency	Title	Annual Salary
DANIELSON, SPENCER.	BOISE STATE UNIVERSITY	ATHLETIC-EXEMPT	\$290,014.40
LIGHTY, JOANN S.	BOISE STATE UNIVERSITY	DEAN	\$288,038.40
EWING, MATTHEW N.	BOISE STATE UNIVERSITY	VICE PRESIDENT	\$285,168.00
NOMURA, CHRISTOPHER T.	UNIVERSITY OF IDAHO	VICE PRESIDENT	\$284,024.00
MCFADDEN, MARY C.	UNIVERSITY OF IDAHO	VP, UNIVERSITY ADVCM	\$281,049.60
DURHAM, SHANNON L.	BOISE STATE UNIVERSITY	DEAN	\$278,283.20
KALB, JOHANNA .	UNIVERSITY OF IDAHO	DEAN	\$278,158.40
PEMBERTON, CYNTHIA L.	LEWIS-CLARK STATE COLLEGE	PRESIDENT	\$275,000.00
KOETTER, DIRK J.	BOISE STATE UNIVERSITY	ATHLETIC-EXEMPT	\$270,004.80
MAILE, FRANK .	BOISE STATE UNIVERSITY	ATHLETIC-EXEMPT	\$270,004.80
FARRELL, KATHLEEN M.	INSURANCE FUND, STATE	EXECUTIVE	\$262,371.20
FOISY, BRIAN .	UNIVERSITY OF IDAHO	VP, FINANCE	\$262,017.60
CONLEY, VALERIE M.	IDAHO STATE UNIVERSITY	PROVOST & VICE PRESI	\$260,000.00
PARRELLA, MICHAEL P.	UNIVERSITY OF IDAHO	DEAN	\$255,486.40
BURLEIGH, RICHARD B.	INSURANCE FUND, STATE	EXECUTIVE	\$255,320.00
HAHN, CHRISTINE G.	HEALTH AND WELFARE, DEPARTMENT OF	PHYSICIAN/EPIDEMLGST	\$255,049.60
LONG, SUZANNA K.	UNIVERSITY OF IDAHO	DEAN	\$255,008.00
MILLER JR, JAMES A.	HEALTH AND WELFARE, DEPARTMENT OF	PHYSICIAN, PSYCH SPE	\$254,446.40
LUPTON, MARK .	HEALTH AND WELFARE, DEPARTMENT OF	PHYSICIAN, MED CLINI	\$253,094.40
PARK, SANG-JOON .	HEALTH AND WELFARE, DEPARTMENT OF	PHYSICIAN, PSYCH SPE	\$252,574.40
ORGILL, STEPHEN J.	HEALTH AND WELFARE, DEPARTMENT OF	PHYSICIAN, PSYCH SPE	\$252,366.40

Executive Branch - Annual rate of pay in effect as of the pay period begin date for the 2nd payroll in January of each calendar year Legislative Branch - Annual rate of pay in effect as of the pay period begin date for the 2nd payroll in December of each calendar year Judicial Branch - Annual rate of pay in effect as of July 1st of each calendar year

Employee Name	Agency	Title	Annual Salary
BENNER, SHAWN G.	BOISE STATE UNIVERSITY	PROFESSIONAL EMPLOYE	\$251,825.60
FENSTERMAKER, JOHN A.	IDAHO STATE UNIVERSITY	CLINICAL ASSOC PROFE	\$250,664.00
SEEGMILLER, JEFFREY G.	UNIVERSITY OF IDAHO	DEPARTMENT HEAD/CHAI	\$250,120.00
STALLMAN, EUNICE Z.	HEALTH AND WELFARE, DEPARTMENT OF	PHYSICIAN, PSYCH SPE	\$249,454.40
CARNEY, GINGER E.	UNIVERSITY OF IDAHO	DEAN	\$247,499.20
FORCE, REX W.	IDAHO STATE UNIVERSITY	VICE PRESIDENT	\$246,571.00
WOOTON, CATHERINE J.	IDAHO STATE UNIVERSITY	VICE PRESIDENT	\$245,000.00
THOMPSON, JOHN P.	INSURANCE FUND, STATE	EXECUTIVE	\$243,942.40
VAN DE GRIEND, PHILIP J.	IDAHO STATE UNIVERSITY	CLINICAL ASST PROFES	\$242,986.00
JENSEN, ERIC L.	IDAHO STATE UNIVERSITY	CLINICAL ASST PROFES	\$242,878.00
SNYDER, SCOTT D.	IDAHO STATE UNIVERSITY	DEAN	\$242,589.00
DINUCCI, JO ELLEN .	BOISE STATE UNIVERSITY	OFFICER-EXEMPT	\$241,321.60
DUNNAGAN, TIMOTHY .	BOISE STATE UNIVERSITY	DEAN	\$240,011.20
FITZGERALD JR, WALTER L.	IDAHO STATE UNIVERSITY	DEAN	\$239,491.00
WEBB, LESLIE J.	BOISE STATE UNIVERSITY	VICE PRESIDENT	\$238,596.80
STOKES, LARRY S.	TRANSPORTATION, DEPARTMENT OF	DIRECTOR TRANS DEPT	\$236,329.60
ANTON, CHRISTIAN J.	ENDOWMENT FUND INVESTMENT BOARD	INVESTMENT MANAGER	\$234,998.40
HUNT, C S.	IDAHO STATE UNIVERSITY	DEAN	\$234,496.00
PIERCE, JAYE B.	INSURANCE FUND, STATE	EXECUTIVE	\$231,732.80
SATTERFIELD JR, JAMES W.	BOISE STATE UNIVERSITY	DEAN	\$230,006.40
FARNSWORTH, CHRISTOPHER S.	INSURANCE FUND, STATE	EXECUTIVE	\$229,902.40

Executive Branch - Annual rate of pay in effect as of the pay period begin date for the 2nd payroll in January of each calendar year Legislative Branch - Annual rate of pay in effect as of the pay period begin date for the 2nd payroll in December of each calendar year Judicial Branch - Annual rate of pay in effect as of July 1st of each calendar year

Employee Name	Agency	Title	Annual Salary
WEINHOLD, ANA J.	IDAHO STATE UNIVERSITY	CLINICAL ASSOC PROFE	\$229,168.00
BOHACH, CAROLYN H.	UNIVERSITY OF IDAHO	RESEARCH FACULTY	\$228,404.80
HAMSO, MAGNI .	HEALTH AND WELFARE, DEPARTMENT OF	PHYSICIAN, PUBLIC HE	\$226,616.00
WOODHOUSE, WILLIAM M.	IDAHO STATE UNIVERSITY	ASSOCIATE DEAN	\$225,154.00
COLLINS, STACY S.	BOISE STATE UNIVERSITY	ATHLETIC-EXEMPT	\$225,014.40
IOANE, KANE J.	BOISE STATE UNIVERSITY	ATHLETIC-EXEMPT	\$225,014.40
KEANE, TIMOTHY J.	BOISE STATE UNIVERSITY	ATHLETIC-EXEMPT	\$225,014.40
HENRY, KAREN R.	BOISE STATE UNIVERSITY	ASSOCIATE DIRECTOR	\$224,993.60
BECKER, DENNIS R.	UNIVERSITY OF IDAHO	DEAN	\$222,601.60
VACHA-HAASE, TAMMI .	BOISE STATE UNIVERSITY	DEAN	\$221,520.00
BLEVINS, BROOKE E.	UNIVERSITY OF IDAHO	DEAN	\$220,064.00
WOOLLEY, DARRYL J.	UNIVERSITY OF IDAHO	DEAN	\$220,022.40
POPPINGA, KELLY .	BOISE STATE UNIVERSITY	ATHLETIC-EXEMPT	\$220,001.60
POTTER, NATE.	BOISE STATE UNIVERSITY	ATHLETIC-EXEMPT	\$220,001.60
BLAIR, MARTIN E.	IDAHO STATE UNIVERSITY	VICE PRESIDENT	\$220,000.00
KAHLER, DEAN R.	UNIVERSITY OF IDAHO	VICE PROVOST, STRTGC	\$218,628.80
EWART, DANIEL R.	UNIVERSITY OF IDAHO	VP, ITS/CIO	\$218,524.80
CONNER, TERESA A.	IDAHO STATE UNIVERSITY	DEAN	\$217,652.00
WOLFE, ROCHELLE.	BOISE STATE UNIVERSITY	MEDICAL DIRECTOR	\$216,860.80
DESAI, ABHILASH K.	HEALTH AND WELFARE, DEPARTMENT OF	PHYSICIAN, PSYCH SPE	\$216,792.16
FORD, CHANDRA .	UNIVERSITY OF IDAHO	SRASSOCTOPRESSWEXEOF	\$216,257.60

Executive Branch - Annual rate of pay in effect as of the pay period begin date for the 2nd payroll in January of each calendar year Legislative Branch - Annual rate of pay in effect as of the pay period begin date for the 2nd payroll in December of each calendar year Judicial Branch - Annual rate of pay in effect as of July 1st of each calendar year

Employee Name	Agency	Title	Annual Salary
RITTS, BRADLEY .	UNIVERSITY OF IDAHO	ASSISTANT/ASSOCIATE	\$213,948.80
MCMURTRY, JERRY .	UNIVERSITY OF IDAHO	DEAN	\$211,348.80
BOS, ANGELA L.	BOISE STATE UNIVERSITY	DEAN	\$211,016.00
PAVLIGA, JOHN M.	INSURANCE FUND, STATE	ADMINISTRATIVE	\$210,891.20
CORRY, SHAUNA J.	UNIVERSITY OF IDAHO	DEAN	\$210,558.40
GAWLIK, TERRY L.	UNIVERSITY OF IDAHO	DIRECTOR, ATHLETICS	\$210,475.20
WILDE, MATTHEW .	BOISE STATE UNIVERSITY	OFFICER-EXEMPT	\$210,204.80
PLOUGH, TIMOTHY R.	BOISE STATE UNIVERSITY	PROFESSIONAL EMPLOYE	\$210,017.60
HAWKINS, CODY N.	IDAHO STATE UNIVERSITY	ATHLETIC-EXEMPT	\$210,000.00
GRISWOLD, LAUREN .	BOISE STATE UNIVERSITY	OFFICER-EXEMPT	\$209,872.00
QUINLAN, SEAN M.	UNIVERSITY OF IDAHO	DEAN	\$209,539.20
JEPPESEN, DAVID J.	HEALTH AND WELFARE, DEPARTMENT OF	DIRECTOR	\$208,499.20
MCLUEN, BENJAMIN J.	UNIVERSITY OF IDAHO	ASSOC VP, DEVELOPMEN	\$208,124.80
CHAGANABOYANA, SULABHA .	IDAHO STATE UNIVERSITY	CLINICAL ASST PROFES	\$207,035.00
SWANSON, STEVE .	BOISE STATE UNIVERSITY	PROFESSIONAL-ADMINIS	\$207,001.60
MATHIAS, GREGORY J.	INFORMATION TECHNOLOGY SERVICES, OFFICE OF	IT ARCHITECT III	\$205,363.20
	JUDICIAL BRANCH	IT ENTERPRISE TECH A	
DAVIS-JOHNSON, MAX .	BOISE STATE UNIVERSITY	EXECUTIVE DIRECTOR-M	\$204,276.80
ECKLES, BLAINE T.	UNIVERSITY OF IDAHO	DEAN OF STUDENTS	\$203,403.20
COLLINS, KRISTINE M.	BOISE STATE UNIVERSITY	OFFICER-EXEMPT	\$202,737.60
SCHOOLEY-PETTIS, DIANE K.	BOISE STATE UNIVERSITY	ASSOCIATE DEAN	\$199,971.20

Executive Branch - Annual rate of pay in effect as of the pay period begin date for the 2nd payroll in January of each calendar year Legislative Branch - Annual rate of pay in effect as of the pay period begin date for the 2nd payroll in December of each calendar year Judicial Branch - Annual rate of pay in effect as of July 1st of each calendar year

Employee Name	Agency	Title	Annual Salary
ESTRADA, DAVID .	BOISE STATE UNIVERSITY	FACULTY	\$199,014.40
UDAS, KENNETH E.	UNIVERSITY OF IDAHO	VICE PROVOST	\$198,910.40
CASTLE, LYLE W.	IDAHO STATE UNIVERSITY	VICE PROVOST	\$197,197.00
HYATT, TROY A.	BOISE STATE UNIVERSITY	DEPARTMENT CHAIR/HEA	\$197,059.20
TURLEY-AMES, KANDI J.	IDAHO STATE UNIVERSITY	DEAN	\$196,089.00
TURNER, LINDSEY R.	BOISE STATE UNIVERSITY	PROFESSOR	\$195,582.40
DRUM, DONALD D.	PERSI (PUBLIC EMPLOYEES RETIREMENT SYSTEM OF IDAHO	EXECUTIVE DIRECTOR	\$195,166.40
COLEGROVE, PATRICK T.	BOISE STATE UNIVERSITY	FACULTY	\$195,000.00
GORZELSKY, GWENDOLEN A.	UNIVERSITY OF IDAHO	VICE PROVOST	\$195,000.00
SCOTT, P R.	IDAHO STATE UNIVERSITY	INFO OFCR, CHF	\$195,000.00
MCELHINNEY, DANIEL J.	TRANSPORTATION, DEPARTMENT OF	CHF OPERATIONS OFFCR	\$194,584.00
BURNS, MICHAEL E.	BOISE STATE UNIVERSITY	ATHLETIC-EXEMPT	\$194,542.40
POOLE, SHELLE .	BOISE STATE UNIVERSITY	DEAN	\$194,417.60
POWELL, PAUL R.	BOISE STATE UNIVERSITY	EXECUTIVE DIRECTOR	\$193,939.20
BRADFORD, ADAM C.	IDAHO STATE UNIVERSITY	DEAN	\$191,955.00
MCGIVNEY-BURELLE, JEAN M.	IDAHO STATE UNIVERSITY	DEAN	\$191,955.00
THIROS, PAULINE.	IDAHO STATE UNIVERSITY	DIRECTOR	\$190,000.00
KELLY-RILEY, DIANE O.	UNIVERSITY OF IDAHO	VICE PROVOST	\$189,238.40
FUES, DEREK J.	INSURANCE FUND, STATE	IT COMPUTER	\$188,510.40
POWERS, JOELLE D.	BOISE STATE UNIVERSITY	ASSOCIATE DEAN	\$187,449.60
SCOTT, CHRISTOPHER L.	BOISE STATE UNIVERSITY	FACULTY	\$187,220.80

Executive Branch - Annual rate of pay in effect as of the pay period begin date for the 2nd payroll in January of each calendar year Legislative Branch - Annual rate of pay in effect as of the pay period begin date for the 2nd payroll in December of each calendar year Judicial Branch - Annual rate of pay in effect as of July 1st of each calendar year

Employee Name	Agency	Title	Annual Salary
MINNICH, SCOTT A.	UNIVERSITY OF IDAHO	RESEARCH FACULTY	\$186,721.60
WUTHRICH, CHRISTIAN K.	BOISE STATE UNIVERSITY	OFFICER-EXEMPT	\$186,388.80
LOWE, SCOTT E.	BOISE STATE UNIVERSITY	DEAN	\$186,222.40
CAMPOS, LINDA .	UNIVERSITY OF IDAHO	ASSOC VP, FINANCE	\$186,118.40
HANSEN, ZEYNEP K.	BOISE STATE UNIVERSITY	ASSOCIATE VICE PRESI	\$185,681.60
SHADLE, SUSAN E.	BOISE STATE UNIVERSITY	OFFICER-EXEMPT	\$185,681.60
OSTROM, LEE T.	UNIVERSITY OF IDAHO	CENTER EXEC. OFFICER	\$185,598.40
MCGUIRE, MARK A.	UNIVERSITY OF IDAHO	ASSOCIATE DEAN	\$185,536.00
PETTY, BARBARA D.	UNIVERSITY OF IDAHO	ASSOCIATE DEAN	\$185,536.00
CHRISTENSEN, G B.	IDAHO STATE UNIVERSITY	OFFICER-EXEMPT	\$185,000.00
STEELE, JENNIFER L.	IDAHO STATE UNIVERSITY	CHIEF FINANCIAL OFFI	\$185,000.00
CHATRIAND, CRAIG M.	IDAHO STATE UNIVERSITY	VICE PRESIDENT	\$183,667.00
SHREEVE, JEAN'NE M.	UNIVERSITY OF IDAHO	RESEARCH FACULTY	\$183,643.20
BERISTAIN, ARGIA .	BOISE STATE UNIVERSITY	ASSOCIATE VICE PRESI	\$183,476.80
OLIPHANT, CATHERINE M.	IDAHO STATE UNIVERSITY	CHAIRMAN-PROFESSOR	\$182,978.00
O'BRIEN, MALCOLM E.	INSURANCE FUND, STATE	ADMINISTRATIVE	\$182,728.00
BUTLER, STEPHANIE .	INSURANCE FUND, STATE	ADMINISTRATIVE	\$182,041.60
OWENS, CHRISTOPHER T.	IDAHO STATE UNIVERSITY	ASSOCIATE VICE PRESI	\$181,722.00
OXFORD, JULIA T.	BOISE STATE UNIVERSITY	FACULTY/DIRECTOR	\$181,625.60
BOEKE, JOSEPH R.	BOISE STATE UNIVERSITY	PROFESSIONAL EMPLOYE	\$181,417.60
JAIN, AMIT .	BOISE STATE UNIVERSITY	DEPARTMENT CHAIR/HEA	\$181,188.80

Executive Branch - Annual rate of pay in effect as of the pay period begin date for the 2nd payroll in January of each calendar year Legislative Branch - Annual rate of pay in effect as of the pay period begin date for the 2nd payroll in December of each calendar year Judicial Branch - Annual rate of pay in effect as of July 1st of each calendar year

Employee Name	Agency	Title	Annual Salary
KENDALL, LAURA .	BOISE STATE UNIVERSITY	EXECUTIVE DIRECTOR	\$180,710.40
FINSTUEN, ANDREW S.	BOISE STATE UNIVERSITY	FACULTY	\$180,648.00
WHEELER, MARK E.	BOISE STATE UNIVERSITY	EXECUTIVE DIRECTOR-M	\$180,232.00
ESTREM, HEIDI K.	BOISE STATE UNIVERSITY	FACULTY/DIRECTOR	\$180,048.54
	EDUCATION, STATE BOARD OF	ASSOC CHIEF ACADEMIC	
DURYEA, TIMOTHY L.	BOISE STATE UNIVERSITY	ATHLETIC-EXEMPT	\$180,003.20
ANDERSON, JEFFREY R.	LIQUOR DIVISION, IDAHO STATE	ACTING DIRECTOR	\$179,067.20
	LOTTERY COMMISSION, IDAHO STATE	EXECUTIVE DIRECTOR,	
TEWALT, JOSH D.	CORRECTION, DEPARTMENT OF	DIRECTOR-CORRECTION	\$178,880.00
SMITH, LILLIAN U.	BOISE STATE UNIVERSITY	FACULTY	\$178,776.00
RUHLAND, JAMES D.	INSURANCE FUND, STATE	IT COMPUTER	\$178,609.60
WADSWORTH, THOMAS G.	IDAHO STATE UNIVERSITY	ASSOCIATE PROFESSOR	\$178,145.00
SCHULTE, MARVIN K.	IDAHO STATE UNIVERSITY	CHAIRMAN-PROFESSOR	\$178,048.00
MCDERMOTT, RANDI .	BOISE STATE UNIVERSITY	VICE PRESIDENT	\$178,006.40
GOEBEL, PATRICK C.	UNIVERSITY OF IDAHO	DEPARTMENT HEAD/CHAI	\$177,793.20
WEITZ, CATHERINE .	BOISE STATE UNIVERSITY	EXECUTIVE DIRECTOR-M	\$176,384.00
SCHOU, COREY D.	IDAHO STATE UNIVERSITY	FACULTY	\$176,229.00
WOOD, JUSTIN P.	IDAHO STATE UNIVERSITY	ASSOCIATE PROFESSOR	\$175,646.00
ECK, JASON W.	UNIVERSITY OF IDAHO	ATHLETIC COACH	\$175,011.20
FIELDS, ANDREW R.	UNIVERSITY OF IDAHO	EXECUTIVES	\$175,011.20
JOHNSTON, DAVID D.	BOISE STATE UNIVERSITY	PROFESSIONAL EMPLOYE	\$175,011.20

Executive Branch - Annual rate of pay in effect as of the pay period begin date for the 2nd payroll in January of each calendar year Legislative Branch - Annual rate of pay in effect as of the pay period begin date for the 2nd payroll in December of each calendar year Judicial Branch - Annual rate of pay in effect as of July 1st of each calendar year

Employee Name	Agency	Title	Annual Salary
MASON, BARBARA .	IDAHO STATE UNIVERSITY	FACULTY	\$174,967.00
WOOD, ROBERT H.	BOISE STATE UNIVERSITY	ASSISTANT DEAN	\$174,865.60
NELSON, KENT E.	UNIVERSITY OF IDAHO	GENERAL COUNSEL	\$174,449.60
BOLT, BRIAN E.	BOISE STATE UNIVERSITY	DIRECTOR	\$174,387.20
SALISBURY, KIMBERLY E.	UNIVERSITY OF IDAHO	ASSOC VP, BUDGET & P	\$174,075.20
SCOTT, ERIC W.	BOISE STATE UNIVERSITY	ASSOCIATE VICE PRESI	\$174,012.80
FREEMAN, MATTHEW J.	EDUCATION, STATE BOARD OF	EXECUTIVE DIRECTOR	\$173,305.60
PHENICIE, ROBERT A.	IDAHO STATE UNIVERSITY	ATHLETIC-EXEMPT	\$172,675.00
ETIENNE, XIAOLI L.	UNIVERSITY OF IDAHO	RESEARCH FACULTY	\$172,270.80
COLBERG, PATRICIA J.	UNIVERSITY OF IDAHO	ASSOCIATE DEAN	\$171,990.00
ELLERTSON, SHARI .	BOISE STATE UNIVERSITY	DIRECTOR	\$171,745.60
SMALL, BRIAN C.	UNIVERSITY OF IDAHO	DEPARTMENT HEAD/CHAI	\$171,683.20
DOUMIT, MATTHEW E.	UNIVERSITY OF IDAHO	ASSOCIATE DEAN	\$171,662.40
CASPER, GEORGE E.	IDAHO STATE UNIVERSITY	DIRECTOR	\$171,662.00
CHOPIN, MARC C.	UNIVERSITY OF IDAHO	REGULAR FACULTY	\$171,584.40
MCMANUS, KEVIN P.	INSURANCE FUND, STATE	TECHNICAL	\$171,288.00
HAUGE, ZACKARY A.	GOVERNOR, OFFICE OF THE	CHIEF OF STAFF - GOV	\$170,268.80
DEWHIRST, DAVID M.	ATTORNEY GENERAL, OFFICE OF THE	CHIEF DEPUTY ATTNG G	\$170,040.00
JOHNSON, CHRISTOPHER .	BOISE STATE UNIVERSITY	EXECUTIVE DIRECTOR-M	\$170,019.20
MCKAY, NICOLE S.	ATTORNEY GENERAL, OFFICE OF THE	CHIEF DEPUTY ATTNG G	\$169,852.80
HUNT, DAVID M.	BOISE STATE UNIVERSITY	ASSISTANT PROFESSOR	\$169,145.60

Executive Branch - Annual rate of pay in effect as of the pay period begin date for the 2nd payroll in January of each calendar year Legislative Branch - Annual rate of pay in effect as of the pay period begin date for the 2nd payroll in December of each calendar year Judicial Branch - Annual rate of pay in effect as of July 1st of each calendar year

Employee Name	Agency	Title	Annual Salary
PANTERA, NICOLE C.	BOISE STATE UNIVERSITY	PROFESSIONAL-ADMINIS	\$168,771.20
MADARAS-KELLY, KARL .	IDAHO STATE UNIVERSITY	FACULTY	\$168,529.00
APPLEBY, KAREN M.	IDAHO STATE UNIVERSITY	VICE PROVOST	\$168,500.00
HILL, CYNTHIA D.	IDAHO STATE UNIVERSITY	VICE PROVOST	\$168,500.00
BAXTER, RYAN .	BOISE STATE UNIVERSITY	PROFESSOR	\$168,126.40
ADAMS, JENNIFER L.	IDAHO STATE UNIVERSITY	ASSOCIATE PROFESSOR	\$167,119.00
REVIER, JANI L.	LABOR, DEPARTMENT OF	DIRECTOR, LABOR	\$167,003.20
DUNZIK-GOUGAR, MARY LOU .	IDAHO STATE UNIVERSITY	FACULTY	\$166,927.00
TWITCHELL, DOUGLAS.	BOISE STATE UNIVERSITY	FACULTY	\$166,899.20
GROZA, MYA P.	UNIVERSITY OF IDAHO	DEPARTMENT HEAD/CHAI	\$166,764.00
GOULD, CECELIA R.	AGRICULTURE, DEPARTMENT OF	DIRECTOR- DEPT OF AG	\$166,732.80
WAMPLER, BRIAN D.	BOISE STATE UNIVERSITY	FACULTY	\$166,129.60
GIACOMAZZI, ANDREW .	BOISE STATE UNIVERSITY	ASSOCIATE DEAN	\$165,900.80
EGGINTON, JARED F.	BOISE STATE UNIVERSITY	FACULTY	\$165,796.80
MOLL, AMY J.	BOISE STATE UNIVERSITY	DIRECTOR	\$165,776.00
SCHRIEVER, EDWARD B.	FISH AND GAME, DEPARTMENT OF	DIRECTOR	\$165,276.80
HIMES, KATHERINE E.	UNIVERSITY OF IDAHO	DIRECTOR, MCCLURE CE	\$165,006.40
KAGY, REID E.	BOISE STATE UNIVERSITY	ATHLETIC-EXEMPT	\$165,006.40
RIPLEY, BRUCE A.	UNIVERSITY OF IDAHO	BUSINESS OPS SPECIAL	\$165,006.40
ROBISON, BARRIE D.	UNIVERSITY OF IDAHO	REGULAR FACULTY	\$164,840.00
HARBISON, SUZY .	BOISE STATE UNIVERSITY	ASSOCIATE DIRECTOR	\$164,715.20

Executive Branch - Annual rate of pay in effect as of the pay period begin date for the 2nd payroll in January of each calendar year Legislative Branch - Annual rate of pay in effect as of the pay period begin date for the 2nd payroll in December of each calendar year Judicial Branch - Annual rate of pay in effect as of July 1st of each calendar year

Employee Name	Agency	Title	Annual Salary
WOLD, THEODORE J.	ATTORNEY GENERAL, OFFICE OF THE	SOLICITOR GENERAL	\$164,632.00
SCHNEIDER, JENNIFER .	BOISE STATE UNIVERSITY	FACULTY	\$164,611.20
LEIBROCK, LARRY R.	IDAHO STATE UNIVERSITY	CLINICAL ASSOC PROFE	\$164,482.00
TREXLER, WESTON D.	INSURANCE, DEPARTMENT OF	DEPUTY DIRECTOR, INS	\$164,320.00
WILLS, KEDRICK R.	POLICE, IDAHO STATE	DIRECTOR-ISP	\$164,008.00
GARSHAK, MICHAEL J.	MILITARY DIVISION	ADJUTANT GENERAL	\$163,862.40
GATTIKER, THOMAS F.	BOISE STATE UNIVERSITY	PROFESSOR	\$163,800.00
DELANGE, BRETT T.	ATTORNEY GENERAL, OFFICE OF THE	DEPUTY ATTORNEY GENE	\$163,529.60
KIDNEY ROBERTS, CHELSEA E.	ATTORNEY GENERAL, OFFICE OF THE	DEPUTY ATTORNEY GENE	\$163,529.60
KUBINSKI, MARK A.	ATTORNEY GENERAL, OFFICE OF THE	DEPUTY ATTORNEY GENE	\$163,529.60
OLSEN, STEVEN L.	ATTORNEY GENERAL, OFFICE OF THE	DEPUTY ATTORNEY GENE	\$163,529.60
SNOOK, ANDREW J.	ATTORNEY GENERAL, OFFICE OF THE	DEPUTY ATTORNEY GENE	\$163,529.60
BEVAN, G R.	JUDICIAL BRANCH	CHIEF JUSTICE	\$163,400.00
MASTERS, ANDREW L.	HEALTH AND WELFARE, DEPARTMENT OF	IT MANAGER V	\$163,092.80
ADAMS, ALEX J.	FINANCIAL MANAGEMENT, DIVISION OF	ADMINISTRATOR-DFM	\$163,072.00
WEBER, CHARLES F.	HEALTH AND WELFARE, DEPARTMENT OF	DIVISION ADMINISTRAT	\$163,072.00
SMITH, MATT G.	BOISE STATE UNIVERSITY	ASSOCIATE VICE PRESI	\$163,030.40
RONNEBURG, DEBRA K.	IDAHO STATE UNIVERSITY	DEAN	\$162,822.00
RICHY, WILLIAM B.	MILITARY DIVISION	DIRECTOR IOEM	\$162,697.60
RODGERS, DAVID W.	IDAHO STATE UNIVERSITY	ASSOCIATE VICE PRESI	\$161,890.56
WU, YAQIAO .	BOISE STATE UNIVERSITY	ASSOCIATE PROFESSOR	\$161,844.80

Executive Branch - Annual rate of pay in effect as of the pay period begin date for the 2nd payroll in January of each calendar year Legislative Branch - Annual rate of pay in effect as of the pay period begin date for the 2nd payroll in December of each calendar year Judicial Branch - Annual rate of pay in effect as of July 1st of each calendar year

Employee Name	Agency	Title	Annual Salary
SAGENDORF, BRIAN J.	IDAHO STATE UNIVERSITY	VICE PRESIDENT	\$161,500.00
OMUNDSON, SARA B.	JUDICIAL BRANCH	ADMINISTRATIVE DIREC	\$161,451.00
MICKELSEN, BRANDON C.	IDAHO STATE UNIVERSITY	DIRECTOR	\$161,423.36
CRAIG, JAMES E.	UNIVERSITY OF IDAHO	GENERAL COUNSEL	\$161,304.00
SPURLOCK, AMY L.	BOISE STATE UNIVERSITY	FACULTY	\$161,262.40
BAKER, RUSSELL T.	UNIVERSITY OF IDAHO	DEPARTMENT HEAD/CHAI	\$161,012.80
PERKINS, PATRICIA R.	FINANCE, DEPARTMENT OF	DIRECTOR	\$160,992.00
KROES, JAMES R.	BOISE STATE UNIVERSITY	ASSOCIATE PROFESSOR	\$160,617.60
FILZEN, JOSHUA .	BOISE STATE UNIVERSITY	FACULTY	\$160,534.40
BRODY, ROBYN M.	JUDICIAL BRANCH	JUSTICE	\$160,400.00
MOELLER, GREGORY W.	JUDICIAL BRANCH	JUSTICE	\$160,400.00
STEGNER, JOHN R.	JUDICIAL BRANCH	JUSTICE	\$160,400.00
ZAHN, COLLEEN D.	JUDICIAL BRANCH	JUSTICE	\$160,400.00
FUERST, PETER .	UNIVERSITY OF IDAHO	DEPARTMENT HEAD/CHAI	\$160,347.20
CHOPSKI, NICOLE L.	DIVISION OF OCCUPATIONAL AND PROFESSIONAL LICENSES	BUREAU CHIEF	\$160,160.00
HEAP, JORDON O.	INSURANCE FUND, STATE	ADMINISTRATIVE	\$160,014.40
MILLER, MATTHEW T.	BOISE STATE UNIVERSITY	ATHLETIC-EXEMPT	\$160,014.40
SINGLETON, AMANDA D.	INSURANCE FUND, STATE	IT COMPUTER	\$160,014.40
KONKOL, LOUIE D.	EDUCATION, STATE DEPARTMENT OF	FINANCIAL EXECUTIVE	\$159,307.20
HUNTER, BENJAMIN A.	UNIVERSITY OF IDAHO	DEAN	\$159,286.40
WOLFF, LORI A.	HUMAN RESOURCES, DIVISION OF	ADMINISTRATOR	\$158,662.40

Executive Branch - Annual rate of pay in effect as of the pay period begin date for the 2nd payroll in January of each calendar year Legislative Branch - Annual rate of pay in effect as of the pay period begin date for the 2nd payroll in December of each calendar year Judicial Branch - Annual rate of pay in effect as of July 1st of each calendar year

Employee Name	Agency	Title	Annual Salary
LUCKHART, SHIRLEY.	UNIVERSITY OF IDAHO	RESEARCH FACULTY	\$158,558.40
GOODEN, ERIC S.	BOISE STATE UNIVERSITY	PROFESSOR	\$158,475.20
PICARD, ROBERT R.	IDAHO STATE UNIVERSITY	CHAIRMAN-PROFESSOR	\$158,406.00
KONDEFF, TERRI L.	LEGISLATIVE SERVICES OFFICE	DIRECTOR	\$158,350.40
RUSSELL, JOHN T.	UNIVERSITY OF IDAHO	DEPARTMENT HEAD/CHAI	\$158,329.60
HUMPHREY, LYNN M.	BOISE STATE UNIVERSITY	PROFESSIONAL-ADMINIS	\$158,204.80
NIMMONS, NICOLE K.	BOISE STATE UNIVERSITY	EXECUTIVE DIRECTOR	\$158,204.80
ADAMS, MARK L.	UNIVERSITY OF IDAHO	REGULAR FACULTY	\$158,137.20
URBANEK, JORDAN D.	BOISE STATE UNIVERSITY	PROFESSIONAL-HEALTH	\$158,008.50
OLMSTEAD, JOHN B.	UNIVERSITY OF IDAHO	DIRECTOR, GOVERNMENT	\$157,643.20
PAUL, WILLIAM A.	INSURANCE FUND, STATE	IT COMPUTER	\$157,518.40
WAKILD, EMILY.	BOISE STATE UNIVERSITY	DEPARTMENT CHAIR/HEA	\$157,518.40
CHEN, LINDA H.	UNIVERSITY OF IDAHO	REGULAR FACULTY	\$157,138.80
LEWIS, EDWIN E.	UNIVERSITY OF IDAHO	RESEARCH FACULTY	\$156,967.20
KEALEY, THOMAS F.	COMMERCE, DEPARTMENT OF	DIRECTOR	\$156,915.20
PENG, CHING-AN .	UNIVERSITY OF IDAHO	REGULAR FACULTY	\$156,670.80
RINDLISBACHER, BLAKE A.	TRANSPORTATION, DEPARTMENT OF	TRANS ENGINEERING DI	\$156,665.60
POPE, CHAD L.	IDAHO STATE UNIVERSITY	FACULTY	\$156,605.00
CUTLER, JOSHUA .	BOISE STATE UNIVERSITY	ASSOCIATE PROFESSOR	\$156,603.20
LINDQUIST, SHAWNA B.	UNIVERSITY OF IDAHO	DIRECTOR, FOUNDATION	\$156,499.20
GRIEB, TERRANCE P.	UNIVERSITY OF IDAHO	REGULAR FACULTY	\$156,436.80

Executive Branch - Annual rate of pay in effect as of the pay period begin date for the 2nd payroll in January of each calendar year Legislative Branch - Annual rate of pay in effect as of the pay period begin date for the 2nd payroll in December of each calendar year Judicial Branch - Annual rate of pay in effect as of July 1st of each calendar year

Employee Name	Agency	Title	Annual Salary
MERCADO, JULIE .	BOISE STATE UNIVERSITY	ASSISTANT PROFESSOR	\$156,166.40
ROOT, JENNIFER .	UNIVERSITY OF IDAHO	BUSINESS OPS SPECIAL	\$156,104.00
DODDS, JEFFREY A.	INSURANCE FUND, STATE	ADMINISTRATIVE	\$156,020.80
BEARD, JULIA W.	BOISE STATE UNIVERSITY	EXECUTIVE DIRECTOR	\$155,667.20
HETTINGER, ELIZABETH .	HEALTH AND WELFARE, DEPARTMENT OF	DEPUTY DIRECTOR	\$155,459.20
UNSWORTH, MIREN M.	HEALTH AND WELFARE, DEPARTMENT OF	DEPUTY DIRECTOR	\$155,459.20
BELL, DEBORAH A.	UNIVERSITY OF IDAHO	DIRECTOR, FOUNDATION	\$155,084.80
GROZA, MARK D.	UNIVERSITY OF IDAHO	PROG DIRECTOR/DIST D	\$155,001.60
IHMELS, COREY .	BOISE STATE UNIVERSITY	ATHLETIC-EXEMPT	\$155,001.60
MEULEMAN, BOBBI-JO B.	GOVERNOR, OFFICE OF THE	DEPUTY CHIEF OF STAF	\$155,001.60
TOCHER, NEIL M.	IDAHO STATE UNIVERSITY	CHAIRMAN-PROFESSOR	\$154,990.00
PALAGI, JENNIFER L.	HEALTH AND WELFARE, DEPARTMENT OF	DEPUTY DIRECTOR	\$154,939.20
TRUSSEL, RIKKI K.	IDAHO STATE UNIVERSITY	LECTURER, ASSISTANT	\$154,752.00
TOLMAN, DAVID O.	TRANSPORTATION, DEPARTMENT OF	CHIEF ADMIN OFFICER/	\$154,710.40
MCINTOSH, CHRISTOPHER S.	UNIVERSITY OF IDAHO	DEPARTMENT HEAD/CHAI	\$154,424.40
TERWILLIGER, BRANDILYN .	UNIVERSITY OF IDAHO	DIRECTOR, HUMAN RESO	\$154,336.00
HALL, BRADY J.	GOVERNOR, OFFICE OF THE	COUNSEL TO GOVERNOR	\$154,211.20
DONNELLAN, TIMOTHY J.	MILITARY DIVISION	ASST ADJ GENERAL AIR	\$153,920.00
ZINK, COREY E.	IDAHO STATE UNIVERSITY	VICE PRESIDENT	\$153,766.00
LORELLO, JESSICA M.	JUDICIAL BRANCH	CHIEF JUDGE-COA	\$153,400.00
COLLIER, ROBERT J.	UNIVERSITY OF IDAHO	DEPARTMENT HEAD/CHAI	\$153,348.00

Executive Branch - Annual rate of pay in effect as of the pay period begin date for the 2nd payroll in January of each calendar year Legislative Branch - Annual rate of pay in effect as of the pay period begin date for the 2nd payroll in December of each calendar year Judicial Branch - Annual rate of pay in effect as of July 1st of each calendar year

Employee Name	Agency	Title	Annual Salary
LLEWELLYN, DONNA .	BOISE STATE UNIVERSITY	EXECUTIVE DIRECTOR	\$153,233.60
BERNASCONI, JOHN L.	TAX COMMISSION, IDAHO STATE	CHIEF OPERATING OFFI	\$153,129.60
STONE, ROBERT W.	UNIVERSITY OF IDAHO	REGULAR FACULTY	\$153,114.00
BRUCE, GONZALO .	BOISE STATE UNIVERSITY	PROFESSIONAL EMPLOYE	\$153,046.40
ELSBERRY, CHRISTIAN M.	UNIVERSITY OF IDAHO	SNR DIRECTOR, ADVANC	\$152,921.60
STALLINGS, MATTHEW.	BOISE STATE UNIVERSITY	PROFESSOR	\$152,921.60
UDA, JON R.	BOISE STATE UNIVERSITY	EXECUTIVE DIRECTOR-M	\$152,505.60
CLARK, CASANDRA R.	INSURANCE FUND, STATE	IT COMPUTER	\$152,464.00
SMITH, CHRIS M.	INSURANCE FUND, STATE	ADMINISTRATIVE	\$152,276.80
WOODS, LINDSAY S.	BOISE STATE UNIVERSITY	ASSOCIATE DEAN	\$152,006.40
MCPHERSON, PETER J.	EDUCATION, STATE DEPARTMENT OF	CHF DEP ST SUPT PUB	\$151,881.60
SEAMON, RICHARD H.	UNIVERSITY OF IDAHO	REGULAR FACULTY	\$151,881.60
GONZALEZ, CRUZ A.	INFORMATION TECHNOLOGY SERVICES, OFFICE OF	ADMINISTRATOR - ITS	\$151,840.00
HAAN, LUTANA .	BOISE STATE UNIVERSITY	ASSISTANT DEAN	\$151,715.20
WHITNEY, MARILYN L.	EDUCATION, STATE DEPARTMENT OF	DEP STATE SUPT PUB I	\$151,632.00
NEILL, KAREN S.	IDAHO STATE UNIVERSITY	ASSOCIATE DEAN	\$151,469.00
LITTLE, BRAD J.	GOVERNOR, OFFICE OF THE	GOVERNOR	\$151,400.00
		Number of employees: 307	

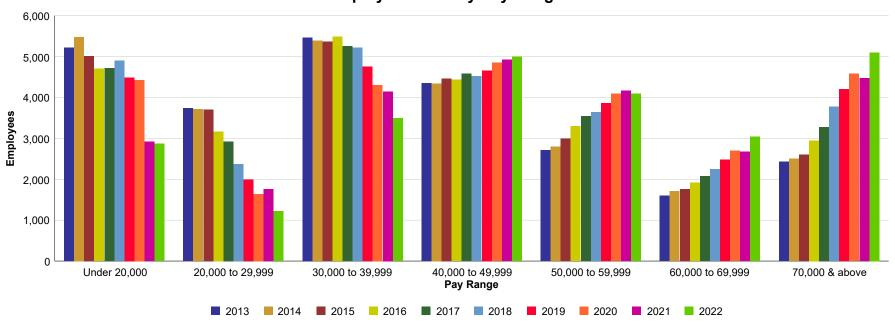
Executive Branch - Annual rate of pay in effect as of the pay period begin date for the 2nd payroll in January of each calendar year Legislative Branch - Annual rate of pay in effect as of the pay period begin date for the 2nd payroll in December of each calendar year Judicial Branch - Annual rate of pay in effect as of July 1st of each calendar year

State Controller's Office State of Idaho Salaries > or = to Governor's Salary

YEAR	GOV'S ANNUAL SALARY	HIGHEST PAID EMPLOYEE	# OF EMPLOYEES PAID MORE THAN THE GOVERNOR
2013	\$117,000.00	\$1,086,009.60	247
2014	\$119,000.00	\$1,000,001.60	232
2015	\$120,785.00	\$751,545.60	302
2016	\$122,597.00	\$800,009.60	332
2017	\$124,436.00	\$1,100,008.00	338
2018	\$126,302.00	\$1,350,003.20	384
2019	\$138,302.00	\$1,450,009.60	262
2020	\$138,302.00	\$1,550,016.00	356
2021	\$138,302.00	\$1,400,006.40	409
2022	\$138,302.00	\$1,400,006.40	406

State Controller's Office State of Idaho 10 Year Employee Pay Range Historical Report - Information as of Beginning of Calendar Year

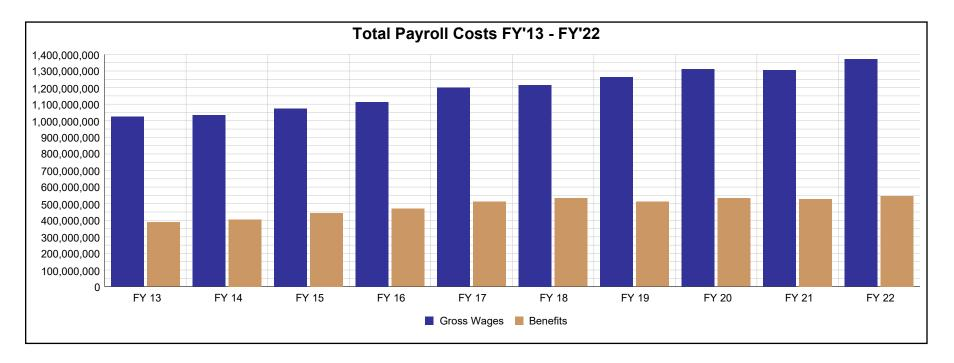
Employee Count by Pay Range



	2013	2014	2015	2016	2017	2018	2019	2020	2021	2022
Under 20,000	5,215	5,478	5,004	4,703	4,717	4,893	4,487	4,427	2,917	2,866
20,000 to 29,999	3,733	3,708	3,701	3,167	2,920	2,374	1,984	1,639	1,755	1,220
30,000 to 39,999	5,466	5,386	5,361	5,480	5,257	5,217	4,750	4,305	4,146	3,496
40,000 to 49,999	4,346	4,340	4,453	4,429	4,581	4,519	4,660	4,844	4,925	4,991
50,000 to 59,999	2,712	2,795	2,993	3,294	3,538	3,640	3,860	4,086	4,163	4,093
60,000 to 69,999	1,597	1,703	1,761	1,912	2,070	2,245	2,475	2,700	2,670	3,043
70,000 & above	2,432	2,498	2,597	2,948	3,268	3,770	4,199	4,576	4,466	5,098

State Controller's Office State of Idaho Summary of Statewide Payroll Costs FY'13 - FY'22

Fiscal Year	GROSS Wages	FICA Taxes	Retirement	Workers Comp	Unemployment Insurance	DHR Fees	Health/Dental Insurance	Life Insurance	Total
FY 2013	1,024,943,929	74,252,475	112,665,345	10,858,476	4,586,301	1,746,155	175,904,672	8,280,352	1,413,237,705
FY 2014	1,033,123,164	74,939,874	117,482,950	11,932,292	3,074,935	1,742,729	189,121,111	6,282,986	1,437,700,042
FY 2015	1,073,909,092	77,715,309	125,640,074	11,501,569	1,619,511	1,803,612	218,512,656	6,464,993	1,517,166,816
FY 2016	1,112,873,101	80,556,826	130,579,363	12,962,434	1,564,250	1,861,334	235,726,947	6,736,958	1,582,861,214
FY 2017	1,199,873,598	86,859,973	140,628,421	13,951,482	1,748,013	2,007,306	259,465,509	7,150,584	1,711,684,886
FY 2018	1,216,052,185	87,951,048	142,782,716	14,226,803	1,749,581	2,057,865	276,120,910	7,444,071	1,748,385,178
FY 2019	1,263,000,172	91,629,008	148,484,727	13,741,525	1,555,560	2,131,050	245,880,170	8,161,542	1,774,583,754
FY 2020	1,310,842,257	94,698,600	156,781,274	13,797,556	1,600,297	1,129,944	256,962,273	8,518,852	1,844,331,052
FY 2021	1,304,277,231	94,896,967	153,330,040	14,278,799	209,277	2,300,448	254,724,202	8,523,138	1,832,540,103
FY 2022	1,371,417,607	99,391,058	160,532,018	16,563,359	6,096,189	2,357,633	254,029,723	7,862,818	1,918,250,405



NOTE: Information on this report includes universities and is updated only at Fiscal Year End.